

BRODY COLLECTION SPECIFICATIONS

BRODY

Designed by Qdesign

Brody is a lounge and modular collection that shows its sleek and simple forms while offering adaptability. It offers a high back, mid back, and backless unit to suit your space and functionality. The high back offers a simple horizontal stitch detail, and the leg offers a unique and dynamic crossed metal design, to balance the overall look. The Brody collection makes a great look for any corporate meet up or open space with a modern environment.







72" W HIGH BACK LOUNGE

60" W MID BACK LOUNGE

48" W BACKLESS LOUNGE

ORDERING INFORMATION

To Order Please Specify:

- 1) Series Name
- 2) Model Number
- 3) Quantity

- 4) Fabric Grade & Number
- 5) Base Finish
- 6) Optional Items

SOFT SEATING	WEIGHT LIMIT
1 Seat	500 lbs.
2 Seat	1000 lbs.
3 Seat	1500 lbs.

STANDARD BASE FINISHES

Metal Legs: Standard Powder Coat

MODULAR UNITS ARE GANGED BY SHARED LEGS

GENERAL SPECIFICATIONS

Upholstery / Foam

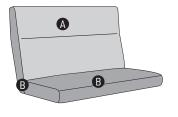
All foam is fully bonded to frame. Seat cushions are 4" graded high resiliency (H.R.) block foam with back 2" (H.R.) foam, covered entirely with special bonded polyester fiber to protect final upholstery.

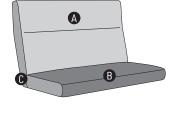
Base Details

Metal Legs: Frames are fully welded in 3/8" solid steel with adjustable steel glides.

OPTIONS

- CODE: FR CAL 133 (TB 133) Fire Retardant
- CODE: MB Moisture Barrier (up to 60" overall width)
- CODE: MB60 Moisture Barrier (over 60" overall width)
- CODE: 2FO Two Fabric Option
- CODE: 3FO Three Fabric Option





2 FABRIC OPTION

3 FABRIC OPTION



LOUNGE: MID BACK UNITS

DIMENSIONS	48" Straight Mid Back Unit	60" Straight Mid Back Unit	72" Straight Mid Back Unit
Seat Height:	19.5"	19.5"	19.5"
Seat Width:	48"	60"	72"
Seat Depth	19.25"	19.25"	19.25"
Overall Height:	33.5"	33.5"	33.5"
Overall Width:	48"	60"	72"
Overall Depth:	29"	29"	29"
Qty./Wt.:	1 ea./59 lbs.	1 ea./73 lbs.	1 ea./88 lbs.

Note: Lounge units are floating and do not gang.



60" W - MID BACK LOUNGE UNITS, SHOWN WITH TWO PLACED BACK TO BACK

MODEL / DESCRIPTION / LIST PRICING



4	2508	48" Mid Bac	k Unit					COM Yardage:	Total 4.5 Yds.	/Seat: 1.5 Yds.	/ Back: 2 Yds.	/ Sides: 1 Yds.
	COM	GR1	GR2	GR3	GR4	GR5	GR6	GR7	GR8	GR9	GR10	LEA
	\$3782	\$4087	\$4227	\$4427	\$4647	\$4867	\$5087	\$5277	\$5397	\$5577	\$5757	\$5872



2	510	60" Mid Back Unit							COM Yardage: Total 8 Yds. /Seat: 3 Yds. / Back: 4 Yds. / Sides: 1 Yds.				
	COM	GR1	GR2	GR3	GR4	GR5	GR6	GR7	GR8	GR9	GR10	LEA	
	\$4362	\$4677	\$4817	\$5037	\$5257	\$5477	\$5697	\$5887	\$6007	\$6187	\$6367	\$6482	



2512	72" Mid Bac	k Unit			COM	COM Yardage: Total 8.75 Yds. /Seat: 3.25 Yds. / Back: 4.5 Yds. / Sides: 1 Yds.					
COM	GR1	GR2	GR3	GR4	GR5	GR6	GR7	GR8	GR9	GR10	LEA
\$5090	\$5405	\$5545	\$5765	\$5985	\$6205	\$6425	\$6615	\$6735	\$6915	\$7095	\$7210

OPTIONS

	FR	CAL 133 (TB 133) Fire Retardant per yard	\$118	/yd.
	MB	Moisture Barrier (up to 60" overall width)	\$164	ea.
1	MB60	Moisture Barrier (over 60" overall width)	\$262	ea.

2F0	Two Fabric Option	\$131	per unit
3F0	Three Fabric Option	\$199	per unit



LOUNGE: HIGH BACK UNITS

DIMENSIONS	48" Straight High Back Unit	60" Straight High Back Unit	72" Straight High Back Unit
Seat Height:	19.5"	19.5"	19.5"
Seat Width:	48"	60"	72"
Seat Depth	19.25"	19.25"	19.25"
Overall Height:	46"	46"	46"
Overall Width:	48"	60"	72"
Overall Depth:	27.75"	27.75"	27.75"
Qty./Wt.:	1 ea./70 lbs.	1 ea./87 lbs.	1 ea./105 lbs.

Note: Lounge units are floating and do not gang.



MODEL / DESCRIPTION / LIST PRICING



2500	48" High Ba	ck Unit				COMY	i.25 Yds. /Sea	5 Yds. /Seat: 1.5 Yds. / Back: 2.25 Yds. / Sides: 1.5 Yds				
COM	GR1	GR2	GR3	GR4	GR5	GR6	GR7	GR8	GR9	GR10	LEA	
\$4172	\$4657	\$4797	\$4997	\$5217	\$5437	\$5657	\$5847	\$5967	\$6147	\$6327	\$6442	



2	502	60" High Ba	ck Unit				COM Yardage: Total 9 Yds. /Seat: 3 Yds. / Back: 4.5 Yds. / Sides: 1.5 Yds.					
	COM	GR1	GR2	GR3	GR4	GR5	GR6	GR7	GR8	GR9	GR10	LEA
	\$4852	\$5372	\$5512	\$5732	\$5952	\$6172	\$6392	\$6582	\$6702	\$6882	\$7062	\$7177



	2504	72" High Bad	ck Unit				COM	Yardage: Iotal	. 9.75 Yds. 7Se	at: 3.25 Yds. /	Back: 5 Yds. / S	Sides: 1.5 Yds.	
	COM	GR1	GR2	GR3	GR4	GR5	GR6	GR7	GR8	GR9	GR10	LEA	
) \	\$5650	\$6230	\$6370	\$6590	\$6810	\$7030	\$7250	\$7440	\$7560	\$7740	\$7920	\$8035	

OPTIONS

FR	CAL 133 (TB 133) Fire Retardant per yard	\$118	/yd.
MB	Moisture Barrier (up to 60" overall width)	\$164	ea.
MB60	Moisture Barrier (over 60" overall width)	\$262	ea.

2F0	Two Fabric Option	\$131	per unit
3F0	Three Fabric Option	\$199	per unit



LOUNGE: BACKLESS BENCHES

DIMENSIONS	48" Straight Backless Unit	60" Straight Backless Unit	72" Straight Backless Unit
Seat Height:	19.5"	19.5"	19.5"
Seat Width:	48"	60"	72"
Seat Depth	23.5"	23.5"	23.5"
Overall Height:	19.5"	19.5"	19.5"
Overall Width:	48"	60"	72"
Overall Depth:	26"	26"	26"
Qty./Wt.:	1 ea./52 lbs.	1 ea./65 lbs.	1 ea./78 lbs.

Note: Lounge units are floating and do not gang.



48" W - BACKLESS LOUNGE BENCH

MODEL / DESCRIPTION / LIST PRICING

2516	48" Backles	s Unit					C	OM Yardage: T	otal 2.5 Yds. /	Seat: 1.5 Yds.	/ Sides: 1 Yds.
COM \$2856	GR1 \$3161	GR2 \$3231	GR3 \$3301	GR4 \$3371	GR5 \$3441	GR6 \$3511	GR7 \$3581	GR8 \$3651	GR9 \$3731	GR10 \$3841	LEA \$3956
Q2000	Q0101	Q0201	Q0001	Q0071	70441	Q0011	Q0001	Q0001	Q0701	Q3041	Q3730

2518	60" Backless	s Unit					COM Yardage: Total 2.75 Yds. / Seat: 1.75 Yds. / Sides: 1 Yd						
COM	GR1	GR2	GR3	GR4	GR5	GR6	GR7	GR8	GR9	GR10	LEA		
\$3196	\$3526	\$3596	\$3666	\$3736	\$3806	\$3876	\$3946	\$4016	\$4096	\$4206	\$4321		

	2520	72" Backless	s Unit					CON	1 Yardage: Tota	al 3.25 Yds. / S	eat: 2.25 Yds.	/ Sides: 1 Yds.
The second secon	COM	GR1	GR2	GR3	GR4	GR5	GR6	GR7	GR8	GR9	GR10	LEA
	\$3558	\$3918	\$3998	\$4078	\$4168	\$4258	\$4328	\$4398	\$4468	\$4548	\$4658	\$4773

OPTIONS

FR	CAL 133 (TB 133) Fire Retardant per yard	\$118	/yd.	MB60	Moisture Barrier (over 60" overall width)	\$262	ea.
MB	Moisture Barrier (up to 60" overall width)	\$164	ea.	2F0	Two Fabric Option	\$131	per unit



MODULAR: MID BACK UNITS - NO LEGS

DIMENSIONS	48" Straight Mid Back Unit	60" Straight Mid Back Unit	72" Straight Mid Back Unit	Corner Mid Back Unit
Seat Height:	19.5"	19.5"	19.5"	19.5"
Seat Width:	48"	60"	72"	31"
Seat Depth	19.25"	19.25"	19.25"	20.5"
Overall Height:	33.5"	33.5"	33.5"	33.5"
Overall Width:	48"	60"	72"	40.75"
Overall Depth:	29"	29"	29"	27.75"
Qty./Wt.:	1 ea./59 lbs.	1 ea./73 lbs.	1 ea./88 lbs.	1 ea./45 lbs.

Note: Height and weight specified with legs installed Note: Modular units are ganged by shared legs.

Note: The corner units must always be flanked with a unit on either side of it.

A corner can never be on the end of your configuration.




MODEL / DESCRIPTION / LIST PRICING

	2508NL	48" Mid Bac	k Unit (NO l	_EGS)			COM Yardage: Total 4.5 Yds. /Seat: 1.5 Yds. / Back: 2 Yds. / Side:						
	COM	GR1	GR2	GR3	GR4	GR5	GR6	GR7	GR8	GR9	GR10	LEA	
The same of the sa	\$3182	\$3587	\$3727	\$3927	\$4147	\$4367	\$4587	\$4777	\$4897	\$5077	\$5257	\$5372	

2510NL	60" Mid Bac	k Unit (NO I	LEGS)				COM Yardage: Total 8 Yds. /Seat: 3 Yds. / Back: 4 Yds. / Side					
 COM	GR1	GR2	GR3	GR4	GR5	GR6	GR7	GR8	GR9	GR10	LEA	
\$3762	\$4177	\$4317	\$4537	\$4757	\$4977	\$5197	\$5387	\$5507	\$5687	\$5867	\$5982	

2512NL	72" Mid Bac	k Unit (NO I	_EGS)			СОМ	Yardage: Total	8.75 Yds. /Se	at: 3.25 Yds. /	Back: 4.5 Yds.	/ Sides: 1 Yds.
COM \$4490	GR1 \$4905	GR2 \$5045	GR3 \$5265	GR4 \$5485	GR5 \$5705	GR6 \$5925	GR7 \$6115	GR8 \$6235	GR9 \$6415	GR10 \$6595	LEA \$6710

2514NL	Corner Mid	Back Unit (N	NO LEGS)			COM Yardage: Total 6 Yds. /Seat: 1.5 Yds. / Back: 3.5 Yds. / Sides: 1 Yds.								
COM	GR1	GR2	GR3	GR4	GR5	GR6	GR7	GR8	GR9	GR10	LEA			
\$3610	\$3990	\$4130	\$4290	\$4450	\$4610	\$4770	\$4930	\$5090	\$5220	\$5350	\$5465			



OPTIONS

FR	CAL 133 (TB 133) Fire Retardant per yard	\$118	/yd.
MB	Moisture Barrier (up to 60" overall width)	\$164	ea.
MB60	Moisture Barrier (over 60" overall width)	\$262	ea.

2F0	Two Fabric Option	\$131	per unit
3F0	Three Fabric Option	\$199	per unit



MODULAR: HIGH BACK UNITS - NO LEGS

DIMENSIONS	48" Straight High Back Unit	60" Straight High Back Unit	72" Straight High Back Unit	Corner High Back Unit
Seat Height:	19.5"	19.5"	19.5"	19.5"
Seat Width:	48"	60"	72"	30"
Seat Depth	19.25"	19.25"	19.25"	20.5"
Overall Height:	46"	46"	46"	46"
Overall Width:	48"	60"	72"	40"
Overall Depth:	27.75"	27.75"	27.75"	27.75"
Qty./Wt.:	1 ea./70 lbs.	1 ea./87 lbs.	1 ea./105 lbs.	1 ea./55 lbs.

Note: Height and weight specified with legs installed **Note:** Modular units are ganged by shared legs.

Note: Due to the additional weight added on to the high back units, when creating a configuration with mid-back and backless, legs will not align. **Note:** The corner units must always be flanked with a unit on either side of it.

A corner can never be on the end of your configuration.



MODEL / DESCRIPTION / LIST PRICING



2500NL	48" High Ba	ck Unit (NO	LEGS)		COMY	ardage: Total 5	5.25 Yds. /Sea	t: 1.5 Yds. / Ba	ck: 2.25 Yds. /	Sides: 1.5 Yds.	
COM	GR1	GR2	GR3	GR4	GR5	GR6	GR7	GR8	GR9	GR10	LEA
\$3572	\$4057	\$4197	\$4397	\$4617	\$4837	\$5057	\$5247	\$5367	\$5547	\$5727	\$5842



2502NL	60" High Ba	CK UNIT (NU	LEGS)				CUM Yardage:	Total 9 Yds. 75	eat: 3 Yds. / Ba	ack: 4.5 Yds. /	Sides: 1.5 Yds.
COM	GR1	GR2	GR3	GR4	GR5	GR6	GR7	GR8	GR9	GR10	LEA
\$4252	\$4772	\$4912	\$5132	\$5352	\$5572	\$5792	\$5982	\$6102	\$6282	\$6462	\$6577



	2304NL	72 High ba	CK UIIIL (NU	LEGS)			COM Yardage: Total 9.75 Yds. 75eat: 3.25 Yds. 7 Back: 5 Yds. 7 Sides: 1.5 Yd						
	COM	GR1	GR2	GR3	GR4	GR5	GR6	GR7	GR8	GR9	GR10	LEA	
)	\$5050	\$5630	\$5770	\$5990	\$6210	\$6430	\$6650	\$6840	\$6960	\$7140	\$7320	\$7435	



2506NL	Corner High	Back Ouit	NU LEGS)		CUM Yardage: Total / Yds. /Seat: 1.5 Yds. / Back: 4 Yds. / Sides: 1.5 Yds						
COM	GR1	GR2	GR3	GR4	GR5	GR6	GR7	GR8	GR9	GR10	LEA
\$4555	\$4875	\$5015	\$5235	\$5455	\$5675	\$5895	\$6085	\$6205	\$6385	\$6565	\$6680



2521 Outer or Center Leg

COM \$318

OPTIONS

FR	CAL 133 (TB 133) Fire Retardant per yard	\$118	/yd.
MB	Moisture Barrier (up to 60" overall width)	\$164	ea.
MB60	Moisture Barrier (over 60" overall width)	\$262	ea.

2F0	Two Fabric Option	\$131	per unit
3F0	Three Fabric Option	\$199	per unit



MODULAR: BACKLESS BENCHES - NO LEGS

DIMENSIONS	48" Straight Backless Unit	60" Straight Backless Unit	72" Straight Backless Unit	Corner Backless Unit
Seat Height:	19.5"	19.5"	19.5"	19"
Seat Width:	48"	60"	72"	35"
Seat Depth	23.5"	23.5"	23.5"	23.5"
Overall Height:	19.5"	19.5"	19.5"	19"
Overall Width:	48"	60"	72"	38.25"
Overall Depth:	26"	26"	26"	24.75"
Qty./Wt.:	1 ea./52 lbs.	1 ea./65 lbs.	1 ea./78 lbs.	1 ea./52 lbs.

Note: Height and weight specified with legs installed **Note:** Modular units are ganged by shared legs.

Note: The corner units must always be flanked with a unit on either side of it.

A corner can never be on the end of your configuration.



BACKLESS BENCH MODULAR CONFIGURATION

MODEL / DESCRIPTION / LIST PRICING

	2516NL	48" Backless	unit (NO L	EGS)				C	OM Yardage: T	otal 2.5 Yds. /	Seat: 1.5 Yds.	/ Sides: 1 yds
	COM	GR1	GR2	GR3	GR4	GR5	GR6	GR7	GR8	GR9	GR10	LEA
	\$2205	\$2535	\$2605	\$2675	\$2745	\$2815	\$2885	\$2955	\$3025	\$3105	\$3215	\$3330
	2518NL	60" Backless		·								/ Sides: 1 yds
The state of the s	COM	GR1	GR2	GR3	GR4	GR5	GR6	GR7	GR8	GR9	GR10	LEA
	\$2410 2520NL	\$2740 72" Backless	\$2810	\$2880 EGS)	\$2950	\$3020	\$3090	\$3160	\$3230	\$3310	\$3420	\$3535 / Sides: 1 yds
												,
(Section of the sect	COM	GR1	GR2	GR3	GR4	GR5	GR6	GR7	GR8	GR9	GR10	LEA
	\$2878	\$3238	\$3318	\$3398	\$3488	\$3578	\$3648	\$3718	\$3788	\$3868	\$3978	\$4093
	2522NL	Corner Back	less Unit (N	0 LEGS)				C	OM Yardage: T	otal 2.5 Yds. /	Seat: 1.5 Yds.	/ Sides: 1 yds
	COM	GR1	GR2	GR3	GR4	GR5	GR6	GR7	GR8	GR9	GR10	LEA
	\$2942	\$3212	\$3302	\$3432	\$3562	\$3692	\$3822	\$3907	\$3977	\$4082	\$4177	\$4247



2521 Outer or Center Leg

COM \$318

OPTIONS

FR	CAL 133 (TB 133) Fire Retardant per yard	\$118	/yd.	MB60	Moisture Barrier (over 60" overall width)	\$262	ea.
MB	Moisture Barrier (up to 60" overall width)	\$164	ea.	2F0	Two Fabric Option	\$131	per unit