



COMPLEMENTED WITH TRENO TABLES

LAGUNA TABLE OF CONTENTS

Laguna Specifications	
Laguna Standard Back vs Inset Back	
Laguna Banquettes Options	
Laguna Banquettes Pricing5	
Laguna Banquettes Privacy Panels	
Laguna Modular Options	
Laguna Modular Pricing9	
Laguna Modular Privacy Panels	
Laguna Modular Arms	
Laguna Modular Quattro Pricing21	
Laguna Lounge Options	
Laguna Lounge Pricing	
Laguna Lounge Hideout Pricing	
Laguna Bolster & Pillows	
Laguna Bench Pricing	
Laguna Ottomans Pricing	
Laguna Tables	
Laguna Configurations	



SPECIFICATIONS

LAGUNA

The Laguna collection consists of variety of pieces that comprise of banquettes, modular units, lounges, benches, ottomans and tables. A very versatile lounge and modular system that will enhance any space or public environment with numerous options to customize the look. Laguna allows for private seating arrangements using our Hideout lounge or privacy panels on the modular units. Great for common areas, cafes and lobbies with an array of options and finishes for a truly American visionary design.









BANQUETTES

MODULAR

MODULAR - QUATTRO

LOUNGE - HIDEOUT







OTTOMAN



LOUNGE

BENCH

OCCASIONAL TABLE

ORDERING INFORMATION

- 1) Series Name
- 2) Model Number
- 3) Quantity
- 4) Fabric Grade and Number
- 5) Powder Coat Color for legs
- 6) Panel Laminate/Edge Selection
- 7) Optional Items
- 8) Optional Wood Stain Color

SOFT SEATING	WEIGHT LIMIT
1 Seat	500 lbs.
2 Seat	1000 lbs.
3 Seat	1500 lbs.

STANDARD BASE FINISHES

Legs: Standard Powder Coat





GENERAL SPECIFICATIONS

Frame Construction

- Multi-ply hardwood
- •Tongue and groove construction nailed and glued

Seat/Foam

- •No-sag springs w/ helicoil attachment
- High resiliency foam construction throughout
- •All foam bonded to frame

Upholstery

Seat and back are covered in choice of fabric, vinyl, crypton, leather or COM. ERG uses only water based glues and adhesives in our upholstery process.

Legs

- 8" tall, 1.5" diameter fabricated steel angeled legs
- Sand blasted prior to paint for maximum color adhesion
- Includes factory installed adjustable glides

Note for Edge of privacy panels:

- Straight panels: available with 3MM PVC or laminate self edge.
 Select from any of our 3MM PVC edges in solid or wood tone, no custom colors available.
- Curved panels: will only able available with laminate self edge.
- Both straight and curved panels: when combining straight panels and curved panels, ONLY self edge is available.



LAGUNA COLLECTION STANDARD BACK VS OPTIONAL INSET BACK


STANDARD BACK

OPTIONAL INSET BACK

BACK IS INSET 2" ON EACH SIDE



STRAIGHT UNIT





OUTSIDE CURVE





INSIDE CURVE





STRAIGHT PRIVACY PANEL





OPTIONS

- CODE: FR CAL 133 (TB 133) Fire Retardant
- CODE: MB Moisture Barrier (up to 60" overall width)
- CODE: MB60 Moisture Barrier (over 60" overall width)
- CODE: PC Polished Chrome Legs
- CODE: WDL Metal/Wood Legs. (Specify powder coat and wood color)
- CODE: WDL-C Chrome/Wood Legs. (Specify wood color)

Note: Factory installed power/data available, see accessories online under the 'Products' tab.

- CODE: 2FO Two Fabric Option
- CODE: 3FO Three Fabric Option
- CODE: GD1 Ratchet Ganging Device for Soft Seating
- CODE: ISB Inset Back



Laguna Leg Options



2 TONE FABRIC









LAGUNA COLLECTION BANQUETTES

DIMENSIONS	48" Straight	60" Straight	72" Straight	Corner Unit
Seat Depth:	21"	21"	21"	21"
Seat Width:	Width: 48"		72"	21"
Seat Height:	18"	18"	18"	18"
Overall Depth:	27"	27"	27"	27"
Overall Width:	48"	60"	72"	27"
Overall Height:	30"	30"	30"	30"
Qty./Wt.:	1 ea./75 lbs.	1 ea./90 lbs.	1 ea./110 lbs.	1 ea./58 lbs.



MODEL / DESCRIPTION / LIST PRICING

	1206	48" W Straig	ht (4 legs)					COM Yarda	ge: Total: 5.2	5 Yds. / Back	: 2.5 Yds. / Se	eat: 2.75 Yds.
	COM	GR1	GR2	GR3	GR4	GR5	GR6	GR7	GR8	GR9	GR10	LEA
	\$3298	\$3492	\$3684	\$3876	\$4066	\$4260	\$4452	\$4645	\$4838	\$5029	\$5224	\$5408
1208 60" W Straight (4 legs) COM Yardage: Total: 6.5 Yds. / Back: 3 Yds. / Seat: 3.5												Seat: 3.5 Yds.
	COM	GR1	GR2	GR3	GR4	GR5	GR6	GR7	GR8	GR9	GR10	LEA
	\$4279	\$4523	\$4712	\$4904	\$5096	\$5289	\$5481	\$5675	\$5864	\$6060	\$6253	\$6435
	72" W Straig			COMY	ardage: Total	: 7.5 Yds. / Ba	ack: 3.5 Yds.	/ Seat: 4 Yds.				
	COM	GR1	GR2	GR3	GR4	GR5	GR6	GR7	GR8	GR9	GR10	LEA
	\$4790	\$5029	\$5224	\$5414	\$5607	\$5799	\$5991	\$6183	\$6377	\$6568	\$6763	\$6946
	1211	Corner Unit	(4 Legs)					COM Yard	dage: Total: 4	.25 Yds. / Bad	ck: 2 Yds. / Se	eat: 2.25 Yds.
	COM	GR1	GR2	GR3	GR4	GR5	GR6	GR7	GR8	GR9	GR10	LEA
	\$3296	\$3473	\$3636	\$3808	\$3970	\$4147	\$4322	\$4499	\$4674	\$4852	\$5025	\$5211

Note: For back-to-back applications please order two units.

OPTIONS

FR	CAL 133 (TB 133) Fire Retardant per yard	\$118	/yd.
MB	Moisture Barrier (up to 60" overall width)	\$164	ea.
MB60	Moisture Barrier (over 60" overall width)	\$262	ea.
WDL	Metal/Wood Legs	\$45	ea.
WDL-C	Chrome/Wood Legs	\$79	ea.

PC	Polished Chrome Legs	\$45	ea.
2F0	Two Fabric Option	\$131	
GD1	Ratchet Ganging Device for Soft Seating	\$112	per pair
ISB	Inset Back (Add to Standard Unit)	\$66	



LAGUNA COLLECTION BANQUETTE PRIVACY PANELS

PRIVACY PANELS ONLY

DIMENSIONS	48" Wide Privacy Panel	60" Wide Privacy Panel	72" Wide Privacy Panel
Panel Depth:	1"	1"	1"
Panel Width:	48"	60"	72"
Panel Height:	48"	48"	48"
Qty./Approx Wt.:	1 ea./100 lbs.	1 ea./110 lbs.	1 ea./120 lbs.

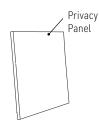




1/2" THICK ACRYLIC PRIVACY PANELS AVAILABLE

LAGUNA BANQUETTE WITH PRIVACY PANEL

MODEL / DESCRIPTION / LIST PRICING



1206P	48" W Priva	cy Panel				COM Ya	ardage: Total:	3 Yds. (Pleas	se allow extra	fabric for re	peat design.)
COM	GR1	GR2	GR3	GR4	GR5	GR6	GR7	GR8	GR9	GR10	LEA
\$1435	\$1536	\$1595	\$1661	\$1726	\$1796	\$1867	\$1941	\$2019	\$2100	\$2183	\$2580
L	AMINATE		VENEER		ACRYLIC						
	\$1405		\$2559		CALL						

1208P	60" W Priva	cy Panel				COM Ya	ardage: Total:	4 Yds. (Pleas	se allow extra	a fabric for re	peat design.)
COM	GR1	GR2	GR3	GR4	GR5	GR6	GR7	GR8	GR9	GR10	LEA
\$1892	\$2026	\$2104	\$2189	\$2277	\$2367	\$2459	\$2562	\$2663	\$2770	\$2881	\$3407
	LAMINATE		VENEER		ACRYLIC						
	\$1839		\$3291		CALL						

1210P	72" W Priva	cy Panel				COMY	'ardage: Total:	5 Yds. (Pleas	se allow extra	a fabric for re	peat design.)
COM	GR1	GR2	GR3	GR4	GR5	GR6	GR7	GR8	GR9	GR10	LEA
\$2315	\$2478	\$2577	\$2682	\$2788	\$2899	\$3017	\$3137	\$3262	\$3391	\$3526	\$4170
LAMINATE			VENEER		ACRYLIC						
\$2233			\$3864		CALL						

Note for Edge of privacy panels:

- Straight panels: available with 3MM PVC or laminate self edge.
 Select from any of our 3MM PVC edges in solid or wood tone, no custom colors available.
 Curved panels: will only able available with laminate self edge.
 Both straight and curved panels: when combining straights and curved, ONLY self edge is available.



OPTIONS

- CODE: FR CAL 133 (TB 133) Fire Retardant
- CODE: MB Moisture Barrier (up to 60" overall width)
- CODE: MB60 Moisture Barrier (over 60" overall width)
- CODE: PC Polished Chrome Legs
- CODE: WDL Metal/Wood Legs. (Specify powder coat and wood color)
- CODE: WDL-C Chrome/Wood Legs. (Specify wood color)
- CODE: CAS2 2" Locking Casters Black
- CODE: AS3 3" Locking Casters Black
- CODE: 2FO Two Fabric Option
- CODE: 3FO Three Fabric Option
- CODE: GD1 Ratchet Ganging Device for Soft Seating
- CODE: FMG Floor Mount Glide
- CODE: TABF-(_) Fixed Post Tablet

(outside, specify (L/R), shape A, B or C)

• CODE: TABFB-() - Fixed Blade Tablet

(outside or inside, specify (L/R), shape A, B or C)

- CODE: TABR1-() Removable Tablet (shape A, B or C, left or right arm)
- CODE: TABR2-(_) Removable Tablet (shape A, B or C, hardware both arms)
- CODE: LAM5 Non-standard laminate for 5 or less tablets see options for upcharge
- CODE: SST Solid Surface Tablet
- CODE: SS5 Non-standard Solid Surface top for 5 or less tablets
- CODE: BWAC Wood Arm Cap (Box Arm)
- CODE: WAC Wood Arm Caps
- CODE: PAC Poly Arm Caps
- CODE: ISB Inset Back

Note: Factory installed power/data available, see accessories online under the 'Products' tab.



MODULAR - QUATTRO



CURVED PRIVACY PANEL



60° BACKLESS INSIDE CURVE



30° OUTSIDE CURVE



2 TONE FABRIC



POWER/DATA





POLY ARM CAPS



OPTIONAL METAL/WOOD LEG

OPTIONAL CHROME LEG CODE: PC

Laguna Leg Options



OPTIONAL CHROME/WOOD LEG





WOOD ARM CAPS (BOX ARMS)



WOOD ARM CAPS (SLIM ARMS)



(SLIM ARMS ONLY)

TABLET SHAPES

Three Tablet Shapes::

Choose from the three shapes shown and specify; A, B or C and left or right (outside tablet) when ordering. Example: TABFB-(A) Left - this would be a fixed shape A tablet on the left side (when seated).

Laminate Top: Tops are 3/4"

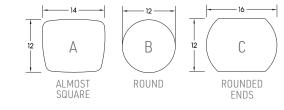
Tablet orders of 5 or less have 4 standard laminate colors:

- Wilsonart Black 1595-60
- Formica Brite White 459-58 Edge: 6F Multi-Ply
- Wilsonart Montana Walnut 7110K-78
- Nevamar Silver Alu Metalx MXT003

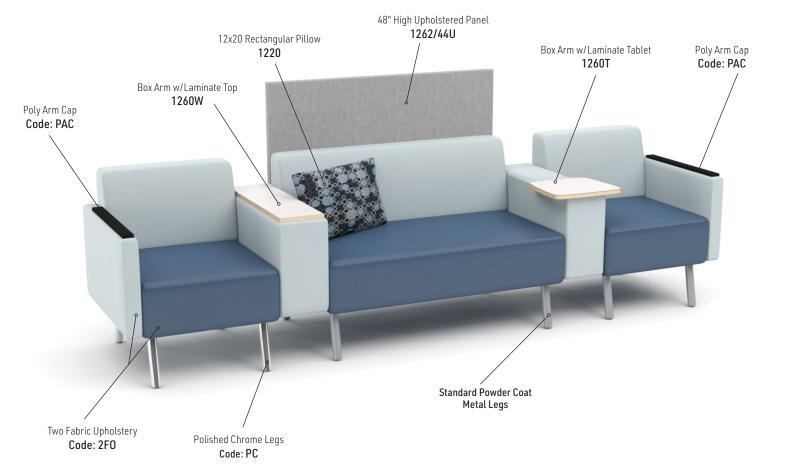
Solid Surface Top:

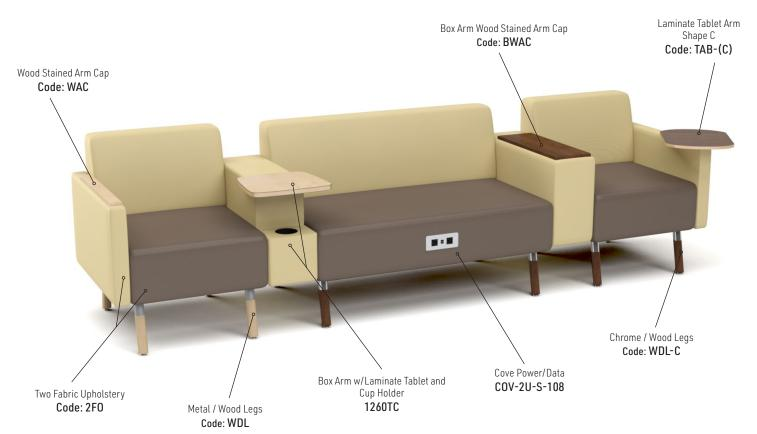
Tablet orders of 5 or less have 4 standard Corian colors:

• Bone • Canyon • Glacier White • Silver Grey











LAGUNA COLLECTION MODULAR STRAIGHT & CORNER UNITS

DIMENSIONS	22" Straight	30" Straight	44" Straight	Corner Unit
Seat Depth:	21"	21"	21"	21"
Seat Width:	22"	30"	44"	21"
Seat Height:	17"	17"	17"	17"
Overall Depth:	27"	27"	27"	27"
Overall Width:	22"	30"	44"	27"
Overall Height:	30"	30"	30"	30"
Qty./Wt.:	1 ea./58 lbs.	1 ea./68 lbs.	1 ea./85 lbs.	1 ea./58 lbs.





STRAIGHT UNIT WITH OPTIONAL METAL/WOOD LEGS

CORNER UNIT WITH OPTIONAL METAL/WOOD LEGS

MODEL / DESCRIPTION / LIST PRICING



1	200	22" W Straig	ght Units (4	Legs)	COMY	ardage: Total	.: 3 Yds. / Bac	k: 1.5 Yds. / 9	Seat: 1.5 Yds.			
	COM	GR1	GR2	GR3	GR4	GR5	GR6	GR7	GR8	GR9	GR10	LEA
	\$1963	\$2073	\$2187	\$2315	\$2428	\$2555	\$2684	\$2812	\$2940	\$3068	\$3197	\$3381



1202	30" W Straight Units (4 Legs)							COM Yardage: Total: 4 Yds. / Back: 1.75 Yds. / Seat: 2.25 Yds.					
COM	GR1	GR2	GR3	GR4	GR5	GR6	GR7	GR8	GR9	GR10	LEA		
\$2286	\$2422	\$2565	\$2727	\$2872	\$3032	\$3192	\$3352	\$3512	\$3671	\$3866	\$4048		



1204	4 44" W Straight Units (4 Legs) CUM Yardage:								: 4.5 Yds. / Back: 2 Yds. / Seat: 2.5 Yds.			
COM	GR1	GR2	GR3	GR4	GR5	GR6	GR7	GR8	GR9	GR10	LEA	
\$3203	\$3394	\$3587	\$3780	\$3972	\$4166	\$4358	\$4550	\$4742	\$4933	\$5126	\$5313	



218	Corner Unit	(4 Legs)			CUM Yard	CUM Yardage: Total: 4.25 Yds. / Back: 2 Yds. / Seat: 2.25 Yds.					
COM	GR1	GR2	GR3	GR4	GR5	GR6	GR7	GR8	GR9	GR10	LEA
\$3296	\$3473	\$3636	\$3808	\$3970	\$4147	\$4322	\$4499	\$4674	\$4852	\$5025	\$5211
	СОМ	COM GR1	COM GR1 GR2	COM GR1 GR2 GR3	COM GR1 GR2 GR3 GR4	COM GR1 GR2 GR3 GR4 GR5	COM GR1 GR2 GR3 GR4 GR5 GR6	COM GR1 GR2 GR3 GR4 GR5 GR6 GR7	COM GR1 GR2 GR3 GR4 GR5 GR6 GR7 GR8	COM GR1 GR2 GR3 GR4 GR5 GR6 GR7 GR8 GR9	COM GR1 GR2 GR3 GR4 GR5 GR6 GR7 GR8 GR9 GR10

OPTIONS

FR	CAL 133 (TB 133) Fire Retardant per yard	\$118	/yd.	GD1	Ratchet Ganging Device for Soft Seating	\$112	per pair
MB	Moisture Barrier (up to 60" overall width)	\$164	ea.	ea. TABFB-(_) Fixed Blade Tablet (outside or inside, specify (L/R), shape A, B or C)			ea. tablet
WDL	Metal/Wood Legs	\$45	ea.	LAM5	Non-standard laminate (5 tablets or less)		ea. tablet
WDL-C	Chrome/Wood Legs	\$79	ea.	SST	Solid Surface Tablet Arm - add to tablet option	\$271	ea. tablet
PC	Polished Chrome Legs	\$45	ea.	SS5			For Quote
2F0	Two Fabric Option	\$131		ISB Inset Back (Add to Standard Unit)		\$66	



LAGUNA COLLECTION MODULAR 30° CURVE UNITS

DIMENSIONS	30° Inside Curve	30° Outside Curve
Seat Depth:	21"	21"
Seat Width:	17"	31"
Seat Height:	17"	17"
Overall Depth:	27"/28"	27"/28"
Overall Width:	17"/31"	17"/31"
Overall Height:	30"	30"
Qty./Wt.:	1 ea./58 lbs.	1 ea./68 lbs.



INSIDE CURVE UNIT WITH OPTIONAL METAL/WOOD LEGS

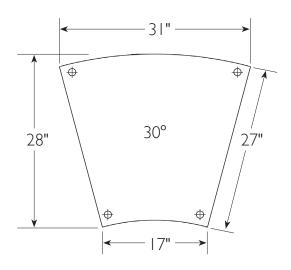
MODEL / DESCRIPTION / LIST PRICING



1212	Inside 30° Curve Unit (4 Legs) COM Yardage: Total: 4 Yds. / Back: 2								Back: 2 Yds.	/ Seat: 2 Yds.	
COM	GR1	GR2	GR3	GR4	GR5	GR6	GR7	GR8	GR9	GR10	LEA
\$1973	\$2080	\$2186	\$2306	\$2414	\$2534	\$2654	\$2774	\$2895	\$3019	\$3139	\$3311



1	213	Outside 30°	Curve Unit	(4 Legs)		COM Y	COM Yardage: Total: 3.5 Yds. / Back: 1.5 Yds. / Seat: 2 Yds.					
	COM	GR1	GR2	GR3	GR4	GR5	GR6	GR7	GR8	GR9	GR10	LEA
	\$2086	\$2208	\$2314	\$2435	\$2542	\$2661	\$2783	\$2903	\$3024	\$3144	\$3267	\$3441



OPTIONS

FR	CAL 133 (TB 133) Fire Retardant per yard	\$118	/yd.
MB	Moisture Barrier (up to 60" overall width)	\$164	ea.
WDL	Metal/Wood Legs	\$45	ea.
WDL-C	Chrome/Wood Legs	\$79	ea.
PC	Polished Chrome Legs	\$45	ea.
2F0	Two Fabric Option	\$131	

GD1	Ratchet Ganging Device for Soft Seating	\$112	per pair
TABFB-(_)	Fixed Blade Tablet (outside or inside, specify (L/R), shape A, B or C)	\$593	ea. tablet
LAM5	Non-standard laminate (5 tablets or less)	\$554	ea. tablet
SST	Solid Surface Tablet Arm - add to tablet option	\$271	ea. tablet
SS5	Non-standard Solid Surface (5 tablets or less)	Call	For Quote
ISB	Inset Back (Add to Standard Unit)	\$66	



LAGUNA COLLECTION MODULAR 45° CURVE UNITS

DIMENSIONS	45° Inside Curve	45° Outside Curve
Seat Depth:	21"	21"
Seat Width:	25"	46"
Seat Height:	17"	17"
Overall Depth:	27"/29.5"	27"/29.5"
Overall Width:	25.25"/46"	25.25"/46"
Overall Height:	30"	30"
Qty./Wt.:	1 ea./58 lbs.	1 ea./68 lbs.



INSIDE CURVE UNIT WITH OPTIONAL METAL/WOOD LEGS

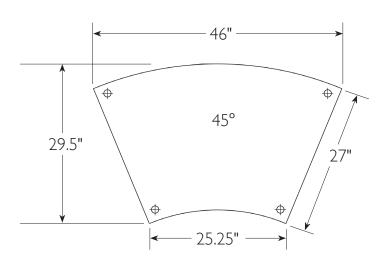
MODEL / DESCRIPTION / LIST PRICING



1214	4 Inside 45° Curve (4 Legs) COM Yardage: Total: 5.5°									Back: 2.5 Yds. / Seat: 3 Yds.		
COM \$3096	GR1 \$3260	GR2 \$3417	GR3 \$3594	GR4 \$3756	GR5 \$3930	GR6 \$4108	GR7 \$4282	GR8 \$4459	GR9 \$4635	GR10 \$4811	LEA \$4997	



1215	Outside 45°	Curve (4 L	egs)		COM Yard	COM Yardage: Total: 5.25 Yds. / Back: 2.25 Yds. / Seat: 3 Yds.					
COM	GR1	GR2	GR3	GR4	GR5	GR6	GR7	GR8	GR9	GR10	LEA
\$3453	\$3615	\$3776	\$3952	\$4111	\$4290	\$4466	\$4642	\$4816	\$4994	\$5170	\$5354



OPTIONS

FR	CAL 133 (TB 133) Fire Retardant per yard	\$118	/yd.
MB	Moisture Barrier (up to 60" overall width)	\$164	ea.
WDL	Metal/Wood Legs	\$45	ea.
WDL-C	Chrome/Wood Legs	\$79	ea.
PC	Polished Chrome Legs	\$45	ea.
2F0	Two Fabric Option	\$131	

GD1	Ratchet Ganging Device for Soft Seating	\$112	per pair	
TABFB-(_)	Fixed Blade Tablet (outside or inside, specify (L/R), shape A, B or C)	\$593	ea. tablet	
LAM5	Non-standard laminate (5 tablets or less)	\$554	ea. tablet	
SST	Solid Surface Tablet Arm - add to tablet option	\$271	ea. tablet	
SS5	Non-standard Solid Surface (5 tablets or less)	Call For Quote		
ISB	Inset Back (Add to Standard Unit)	\$66		



LAGUNA COLLECTION MODULAR 60° CURVE UNITS

DIMENSIONS	60° Inside Curve	60° Outside Curve			
Seat Depth:	21"	21"			
Seat Width:	33"	60"			
Seat Height:	17"	17"			
Overall Depth:	27"/31.5"	27"/31.5"			
Overall Width:	33"/60"	33"/60"			
Overall Height:	30"	30"			
Qty./Wt.:	1 ea./58 lbs.	1 ea./68 lbs.			



INSIDE CURVE UNIT WITH OPTIONAL METAL/WOOD LEGS

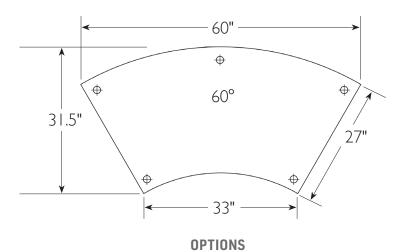
MODEL / DESCRIPTION / LIST PRICING



1216	Inside 60° (Curve (5 leg	ıs)			COM Yardage: Total: 7 Yds. / Back: 3 Yds. / Seat: 4 Yo					
COM	GR1	GR2	GR3	GR4	GR5	GR6	GR7	GR8	GR9	GR10	LEA
\$3300	\$3463	\$3621	\$3798	\$3960	\$4135	\$4312	\$4488	\$4666	\$4840	\$5019	\$5202



	1217	Outside 60°	Curve (5 le	egs)		COM Y	COM Yardage: Total: 6.5 Yds. / Back: 2.5 Yds. / Seat: 4 Yds.					
7	COM	GR1	GR2	GR3	GR4	GR5	GR6	GR7	GR8	GR9	GR10	LEA
)	\$3485	\$3663	\$3823	\$3997	\$4156	\$4333	\$4508	\$4686	\$4862	\$5039	\$5214	\$5401



FR	CAL 133 (TB 133) Fire Retardant per yard	\$118	/yd.
MB	Moisture Barrier (up to 60" overall width)	\$164	ea.
WDL	Metal/Wood Legs	\$45	ea.
WDL-C	Chrome/Wood Legs	\$79	ea.
PC	Polished Chrome Legs	\$45	ea.
2F0	Two Fabric Option	\$131	

GD1	Ratchet Ganging Device for Soft Seating	\$112	per pair
TABFB-(_)	Fixed Blade Tablet (outside or inside, specify (L/R), shape A, B or C)	\$593	ea. tablet
LAM5	Non-standard laminate (5 tablets or less)	\$554	ea. tablet
SST	Solid Surface Tablet Arm - add to tablet option	\$271	ea. tablet
SS5	Non-standard Solid Surface (5 tablets or less)	Call	For Quote
ISB	Inset Back (Add to Standard Unit)	\$66	



LAGUNA COLLECTION MODULAR STRAIGHT PRIVACY PANELS

DIMENSIONS	Straight Panel	Straight Panel	Straight Panel		
Panel Depth:	1"	1"	1"		
Overall Width:	22"	30"	44"		
Overall Height:	48"	48"	48"		
Qty./Approx Wt.:	1 ea./100 lbs.	1 ea./110 lbs.	1 ea./120 lbs.		

Note: For Laminate or Acrylic, please call for quote.



STRAIGHT PRIVACY PANEL

MODEL / DESCRIPTION / LIST PRICING



1262/2	2U 22" Straigh	t Panel - Up	holstered						COM	1 Yardage - Pa	anel: 1.5 Yds.
COM	GR1	GR2	GR3	GR4	GR5	GR6	GR7	GR8	GR9	GR10	LEA
\$941	\$1007	\$1050	\$1093	\$1135	\$1180	\$1229	\$1275	\$1326	\$1379	\$1436	\$1699
1262/3	1262/30U 30" Straight Panel - Upholstered COM Yardage - Panel: 2 Yds.										
COM	GR1	GR2	GR3	GR4	GR5	GR6	GR7	GR8	GR9	GR10	LEA
\$1169	9 \$1250	\$1300	\$1348	\$1408	\$1460	\$1520	\$1582	\$1643	\$1708	\$1778	\$2100
1262/44U 44" Straight Panel - Upholstered COM Yardage - Panel: 2.5 Yds										anel: 2.5 Yds.	
COM	GR1	GR2	GR3	GR4	GR5	GR6	GR7	GR8	GR9	GR10	LEA
\$1342	\$1436	\$1491	\$1554	\$1613	\$1680	\$1747	\$1817	\$1890	\$1965	\$2045	\$2415

Add upcharge to list price and code to model number										
FR CAL 133 (TB 133) Fire Retardant per yard	\$118 /yd.	2FO Two Fabric Option	\$131							



LAGUNA COLLECTION MODULAR INSET STRAIGHT PRIVACY PANELS

DIMENSIONS	Inset Straight Panel	Inset Straight Panel	Inset Straight Panel		
Panel Depth:	1"	1"	1"		
Overall Width:	18"	26"	40"		
Overall Height:	48"	48"	48"		
Qty./Approx Wt.:	1 ea./100 lbs.	1 ea./110 lbs.	1 ea./120 lbs.		

Note: Upholstered panels are 1.0" thick. For Laminate or Acrylic, please call for quote.



INSET STRAIGHT PRIVACY PANEL

MODEL / DESCRIPTION / LIST PRICING



1263/18U	1263/18U Inset 18" Inset Straight Panel - Upholstered COM Yardage - Panel: 1.5 Yds.										
COM	GR1	GR2	GR3	GR4	GR5	GR6	GR7	GR8	GR9	GR10	LEA
\$1028	\$1093	\$1132	\$1176	\$1218	\$1264	\$1311	\$1360	\$1410	\$1462	\$1519	\$1780
1263/26U	nset 26" Ins	set Straight	Panel - Uph	nolstered					CC)M Yardage -	Panel: 2 Yds.
COM	GR1	GR2	GR3	GR4	GR5	GR6	GR7	GR8	GR9	GR10	LEA
\$1250	\$1332	\$1383	\$1432	\$1489	\$1541	\$1602	\$1664	\$1726	\$1791	\$1861	\$2183
1263/400	nset 40" Ins	set Straight	Panel - Uph	nolstered					COM	1 Yardage - Pa	anel: 2.5 Yds.
COM	GR1	GR2	GR3	GR4	GR5	GR6	GR7	GR8	GR9	GR10	LEA
\$1425	\$1519	\$1575	\$1635	\$1697	\$1762	\$1827	\$1901	\$1973	\$2048	\$2127	\$2496

	Add upcharge to list price and	d code to model number	
FR CAL 133 (TB 133) Fire Retardant per yard	\$118 /yd.	2FO Two Fabric Option	\$131



MODULAR INSIDE & OUTSIDE CURVED PRIVACY PANELS

DIMENSIONS	Inside Curve Panel	Inside Curve Panel	Inside Curve Panel	
Panel Depth:	1"	1"	1"	
Overall Width:	31"	46"	60"	
Overall Height: 48"		48"	48"	
Qty./Approx Wt.:	1 ea./100 lbs.	1 ea./110 lbs.	1 ea./120 lbs.	

DIMENSIONS	Outside Curve Panel	Outside Curve Panel	Outside Curve Panel
Panel Depth: 1"		1"	1"
Overall Width:	17"	25"	33"
Overall Height:	48"	48"	48"
Qty./Approx Wt.:	1 ea./100 lbs.	1 ea./110 lbs.	1 ea./120 lbs.

Note: Upholstered panels are 1.0" thick. For Laminate or Acrylic, please call for quote.







45° OUTSIDE CURVE PANEL

MODEL / DESCRIPTION / LIST PRICING



1270/30U 3	80° Inside 0	Curve Panel	- Upholste	red					CC)M Yardage -	Panel: 2 Yds.
COM	GR1	GR2	GR3	GR4	GR5	GR6	GR7	GR8	GR9	GR10	LEA
\$1752	\$1871	\$1944	\$2026	\$2107	\$2190	\$2278	\$2368	\$2466	\$2562	\$2664	\$3151
1270/45U	5° Inside 0	Curve Panel	- Upholste	red					CC)M Yardage -	Panel: 3 Yds.
COM	GR1	GR2	GR3	GR4	GR5	GR6	GR7	GR8	GR9	GR10	LEA
\$2015	\$2156	\$2239	\$2328	\$2423	\$2521	\$2622	\$2726	\$2834	\$2948	\$3062	\$3623
1270/60U	60° Inside 0	Curve Panel	- Upholste	red					CC)M Yardage -	Panel: 4 Yds.
COM	GR1	GR2	GR3	GR4	GR5	GR6	GR7	GR8	GR9	GR10	LEA
\$3143	\$3362	\$3498	\$3639	\$3781	\$3934	\$4089	\$4256	\$4423	\$4604	\$4786	\$5658



1272/30U 3	30° Outside	Curve Pan	el - Upholst	ered					CO	M Yardage -	Panel: 2 Yds.
COM	GR1	GR2	GR3	GR4	GR5	GR6	GR7	GR8	GR9	GR10	LEA
\$1489	\$1591	\$1655	\$1721	\$1790	\$1863	\$1938	\$2015	\$2095	\$2177	\$2265	\$2680
1272/45U	5° Outside	Curve Pan	el - Upholst	ered					CO	M Yardage -	Panel: 3 Yds.
COM	GR1	GR2	GR3	GR4	GR5	GR6	GR7	GR8	GR9	GR10	LEA
\$1712	\$1832	\$1905	\$1978	\$2063	\$2140	\$2230	\$2315	\$2406	\$2506	\$2601	\$3078
1272/60U 6	0° Outside	Curve Pan	el - Upholst	ered					CO	M Yardage -	Panel: 4 Yds.
COM	GR1	GR2	GR3	GR4	GR5	GR6	GR7	GR8	GR9	GR10	LEA
\$2670	\$2857	\$2973	\$3093	\$3216	\$3342	\$3479	\$3619	\$3761	\$3909	\$4071	\$4807

	Add upcharge to list price and	d code to model number	
FR CAL 133 (TB 133) Fire Retardant per yard	\$118 /yd.	2FO Two Fabric Option	\$131



MODULAR INSET INSIDE & OUTSIDE CURVED PRIVACY PANELS

DIMENSIONS	Inset Inside Curve Panel	Inset Inside Curve Panel	Inset Inside Curve Panel	
Panel Depth:	1"	1"	1"	
Overall Width:	27"	42"	56"	
Overall Height:	48"	48"	48"	
Qty./Wt.:	1 ea./100 lbs.	1 ea./110 lbs.	1 ea./120 lbs.	

DIMENSIONS	Inset Outside Curve Panel	Inset Outside Curve Panel	Inset Outside Curve Panel
Panel Depth:	1"	1"	1"
Overall Width:	13"	21"	29"
Overall Height:	48"	48"	48"
Qty./Wt.:	1 ea./100 lbs.	1 ea./110 lbs.	1 ea./120 lbs.

Note: Upholstered panels are 1.0" thick. For Laminate or Acrylic, please call for quote.



INSET INSIDE CURVE PRIVACY PANEL



INSET OUTSIDE CURVE PRIVACY PANEL

MODEL / DESCRIPTION / LIST PRICING



1271/300	nset 30° In	side Curve	Panel - Uph	olstered					CO	M Yardage -	Panel: 2 Yds.
COM	GR1	GR2	GR3	GR4	GR5	GR6	GR7	GR8	GR9	GR10	LEA
\$1833	\$1955	\$2028	\$2108	\$2186	\$2274	\$2361	\$2452	\$2548	\$2642	\$2748	\$3233
1271/45U	nset 45° In	side Curve	Panel - Uph	olstered					CO	M Yardage -	Panel: 3 Yds.
COM	GR1	GR2	GR3	GR4	GR5	GR6	GR7	GR8	GR9	GR10	LEA
\$2095	\$2237	\$2324	\$2412	\$2506	\$2600	\$2705	\$2809	\$2913	\$3029	\$3147	\$3704
1071//011	t / O ° l	-: C	DI II-b	-1-4					co	M Vardaga -	Danal: / Vda
1271/60U	nset 60 in	side Curve	Panel - Upn	olsterea					CU	M Yardage -	Panel: 4 Yds.
COM	GR1	GR2	GR3	GR4	GR5	GR6	GR7	GR8	GR9	GR10	LEA
\$3225	\$3444	\$3578	\$3721	\$3866	\$4015	\$4173	\$4339	\$4506	\$4684	\$4869	\$5740



1273/30U	nset 30° Oı	utside Curve	e Panel - Up	holstered					CC)M Yardage -	Panel: 2 Yds.
COM	GR1	GR2	GR3	GR4	GR5	GR6	GR7	GR8	GR9	GR10	LEA
\$1572	\$1672	\$1734	\$1804	\$1871	\$1944	\$2020	\$2095	\$2178	\$2259	\$2349	\$2761
1273/450	nset 45° O	utside Curve	e Panel - Up	holstered					CC)M Yardage -	Panel: 3 Yds.
COM	GR1	GR2	GR3	GR4	GR5	GR6	GR7	GR8	GR9	GR10	LEA
\$1795	\$1913	\$1988	\$2063	\$2141	\$2226	\$2311	\$2398	\$2490	\$2589	\$2687	\$3163
1273/60U	nset 60° O	utside Curve	e Panel - Up	holstered					CC)M Yardage -	Panel: 4 Yds.
COM	GR1	GR2	GR3	GR4	GR5	GR6	GR7	GR8	GR9	GR10	LEA
\$2754	\$2939	\$3055	\$3175	\$3298	\$3426	\$3559	\$3700	\$3844	\$3993	\$4153	\$4891

	add upcharge to list price	and code to model number	
FR CAL 133 (TB 133) Fire Retardant per yard	\$118 /yd.	2FO Two Fabric Option	\$131



MODULAR SLIM ARM

DIMENSIONS	Outside Slim Arm L/R	Center Slim Arm
Overall Depth:	27"	20"
Overall Width:	2.5"	2.5"
Arm Height:	24"	7"
Qty./Wt.:	1 ea./25 lbs.	1 ea./10 lbs.



MODEL / DESCRIPTION / LIST PRICING



1	259L	Left Outside	Slim Arm							CC)M Yardage: T	otal: 1.5 Yds.
	COM	GR1	GR2	GR3	GR4	GR5	GR6	GR7	GR8	GR9	GR10	LEA
	\$436	\$467	\$487	\$505	\$525	\$545	\$568	\$590	\$612	\$639	\$664	\$784



1259R	Right Outsic	le Slim Arm							CO	M Yardage: T	otal: 1.5 Yds.
COM	GR1	GR2	GR3	GR4	GR5	GR6	GR7	GR8	GR9	GR10	LEA
\$436	\$467	\$487	\$505	\$525	\$545	\$568	\$590	\$612	\$639	\$664	\$784



1	259C	Center Slim	Arm							1	COM Yardage	: Total: 1 Yds.
	COM	GR1	GR2	GR3	GR4	GR5	GR6	GR7	GR8	GR9	GR10	LEA
	\$400	\$472	\$529	\$602	\$656	\$711	\$766	\$819	\$896	\$968	\$1041	\$1205

TABLET SHAPES

Three Tablet Shapes::

Choose from the three shapes shown and specify; A, B or C and left or right (outside tablet) when ordering. Example: TABF-(A) Left - this would be a fixed shape A tablet on the left side (when seated).

Laminate Top: Tops are 3/4"

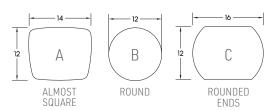
Tablet orders of 5 or less have 4 standard laminate colors:

- Wilsonart Black 1595-60
- Formica Brite White 459-58
- Wilsonart Montana Walnut 7110K-78
- Edge: 6F Multi-Ply
- Nevamar Silver Alu Metalx MXT003

Solid Surface Top:

Tablet orders of 5 or less have 4 standard Corian colors:

• Bone • Canyon • Glacier White • Silver Grey



OPTIONS

FR	CAL 133 (TB 133) Fire Retardant per yard	\$118	/yd.
WAC	Wood Arm Cap (Slim Arm)	\$116	each
PAC	Poly Arm Cap - Standard Black/Charcoal (Slim Arm)	\$89	each
TAB-(_)	Swivel Tablet (specify A, B or C, left or right arm)	\$653	ea. tablet
TABR1-(_)	Removable Tablet (specify A, B or C, left or right arm)	\$756	ea. tablet

TABR2-(_)	Removable Tablet (specify A, B or C both arm openings)	\$893	ea. tablet	
LAM5	Non-standard laminate (5 tablets or less)	\$554	ea. tablet	
SST	Solid Surface Tablet Arm - add to tablet option	\$271	ea. tablet	
SS5	Non-standard Solid Surface (5 tablets or less)	Call For Quote		



MODULAR BOX ARM

DIMENSIONS	Center Box Arm
Overall Depth:	27"
Overall Width:	8"
Arm Height:	24"
Qty./Wt.:	1 ea./25 lbs.

Note: Box arms are only available

as center arms



MODEL / DESCRIPTION / LIST PRICING



1260C	Box Arm									COM Yardag	je: Total: 2 Yds
COM	I GR1	GR2	GR3	GR4	GR5	GR6	GR7	GR8	GR9	GR10	LEA
\$53	2 \$605	\$660	\$734	\$790	\$844	\$899	\$953	\$1025	\$1099	\$1172	\$1338



1260W	Box Arm pl	us Table								COM Yardage	e: Total: 2 Yds
COM	I GR1	GR2	GR3	GR4	GR5	GR6	GR7	GR8	GR9	GR10	LEA
\$110	8 \$1180	\$1237	\$1309	\$1365	\$1418	\$1473	\$1530	\$1604	\$1676	\$1751	\$1914



1	260T	Box Arm plus Fixed Tablet COM Yardage: Total:											
	COM	GR1	GR2	GR3	GR4	GR5	GR6	GR7	GR8	GR9	GR10	LEA	
	\$1043	\$1116	\$1172	\$1246	\$1302	\$1357	\$1410	\$1466	\$1540	\$1611	\$1684	\$1850	



1	260TC	Box Arm plu	Box Arm plus Fixed Tablet plus Cup Holder COM Yardage: Total: 2 Yds											
	COM	GR1	GR2	GR3	GR4	GR5	GR6	GR7	GR8	GR9	GR10	LEA		
	\$1483	\$1557	\$1611	\$1684	\$1742	\$1795	\$1850	\$1906	\$1978	\$2053	\$2125	\$2292		

Notes:

•Box arm pricing includes ganging

Laminate Top: Tops are 3/4"

Tablet orders of 5 or less have 4 standard laminate colors:

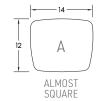
- Wilsonart Black 1595-60
- Forming Drite White /FO FO
- Formica Brite White 459-58 Edge: 6F Multi-Ply
- Wilsonart Montana Walnut 7110K-78

• Nevamar Silver Alu Metalx MXT003

Solid Surface Top:

Tablet orders of 5 or less have 4 standard Corian colors:

• Bone • Canyon • Glacier White • Silver Grey



Box Arm Cap tablet available in Shape A only and is fixed

OPTIONS

FR	CAL 133 (TB 133) Fire Retardant per yard	\$118	/yd.	LAM5	Non-standard laminate (5 tablets or less)	\$554	ea. tablet
BWAC	Wood Arm Cap (Box Arm)	\$307	ea.	SST	Solid Surface Tablet Arm - add to tablet option	\$271	ea. tablet
				SS5	Non-standard Solid Surface (5 tablets or less)	Call	For Quote



LAGUNA COLLECTION MODULAR BACKLESS STRAIGHT UNITS

DIMENSIONS	22" Straight	30" Straight	44" Straight
Seat Height:	17"	17"	17"
Overall Depth:	27"	27"	27"
Overall Width:	22"	30"	44"
Qty./Wt.:	1 ea./58 lbs.	1 ea./68 lbs.	1 ea./85 lbs.



44" BACKLESS STRAIGHT UNIT COMPLEMENTED WITH TRENO AND DIXON OCCASIONAL TABLES

MODEL / DESCRIPTION / LIST PRICING



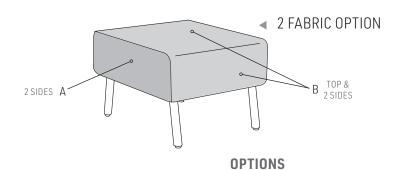
12	COM \$1717	22" W Backl	22" W Backless Straight (4 Legs)							COM Yardage: Total: 2 Yds. / Sides: 1 Yds. / Top Front Rear 1 Yds.					
	COM	GR1	GR2	GR3	GR4	GR5	GR6	GR7	GR8	GR9	GR10	LEA			
	\$1717	\$1832	\$1942	\$2070	\$2185	\$2313	\$2440	\$2567	\$2697	\$2825	\$2951	\$3137			



1	228	30" W Backl	ess Straigh	t (4 Legs)			COM Ya	ardage: Total	: 2.75 Yds. / S	Sides: 1 Yds.	/ Top Front R	ear 1.75 Yds.
	COM	GR1	GR2	GR3	GR4	GR5	GR6	GR7	GR8	GR9	GR10	LEA
	\$2035	\$2229	\$2421	\$2614	\$2807	\$2997	\$3190	\$3384	\$3575	\$3768	\$3960	\$4146



1230	44" W Backl	less Straigh	ıt (4 Legs)				COM Yardage	: Total: 3 Yds	. / Sides: 1 Y	ds. / Top Fror	nt Rear 2 Yds.
COM	GR1	GR2	GR3	GR4	GR5	GR6	GR7	GR8	GR9	GR10	LEA
\$2976	\$3169	\$3361	\$3554	\$3744	\$3938	\$4130	\$4323	\$4518	\$4707	\$4900	\$5084



FR	CAL 133 (TB 133) Fire Retardant per yard	\$118	/yd.
MB	Moisture Barrier (up to 60" overall width)	\$164	ea.
WDL	Metal/Wood Legs	\$45	ea.
WDL-C	Chrome/Wood Legs	\$79	ea.
PC	Polished Chrome Legs	\$45	ea.
2F0	Two Fabric Option	\$131	

_				
	GD1	Ratchet Ganging Device for Soft Seating	\$112	per pair
	TABFB-(_)	Fixed Blade Tablet (outside or inside, specify (L/R), shape A, B or C)	\$593	ea. tablet
	LAM5	Non-standard laminate (5 tablets or less)	\$554	ea. tablet
	SST	Solid Surface Tablet Arm - add to tablet option	\$271	ea. tablet
	SS5	Non-standard Solid Surface (5 tablets or less)	Call F	or Quote



LAGUNA COLLECTION MODULAR BACKLESS CURVE UNITS

DIMENSIONS	30° Curve	45° Curve	60° Curve
Seat Height:	17"	17"	17"
Overall Depth:	27"/28"	27"/29.5"	27"/31.5"
Overall Width:	17"/31"	25.25"/46"	33"/60"
Qty./Wt.:	1 ea./58 lbs.	1 ea./68 lbs.	1 ea./85 lbs.



MODEL / DESCRIPTION / LIST PRICING

1232	30° Backles	ss Curve (4	Legs)			COM Yardage: Total: 2.25 Yds. / Sdies: 1 Yds. / Top-Front-Rear: 1.25 Yds						
COM	GR1	GR2	GR3	GR4	GR5	GR6	GR7	GR8	GR9	GR10	LEA	
\$1802	\$1913	\$2028	\$2155	\$2265	\$2393	\$2523	\$2651	\$2780	\$2909	\$3035	\$3221	

1234	45° Backles	ss Curve (4	Legs)			C	OM Yardage:	Total: 3 Yds.	/ Sdies: 1 Yds	s. / Top-Front	t-Rear: 2 Yds
COM	GR1	GR2	GR3	GR4	GR5	GR6	GR7	GR8	GR9	GR10	LEA
\$2614	\$2726	\$2837	\$2966	\$3078	\$3205	\$3335	\$3463	\$3592	\$3718	\$3848	\$4032

1236 COM \$2795	60° Backless Curve (5 Legs)					COM Yardage: Total: 4.5 Yds. / Sdies: 1 Yds. / Top-Front-Rear: 3.5 Yd							
		COM	GR1	GR2	GR3	GR4	GR5	GR6	GR7	GR8	GR9	GR10	LEA
	U	\$2795	\$2909	\$3021	\$3148	\$3262	\$3389	\$3518	\$3646	\$3775	\$3903	\$4030	\$4217

OPTIONS


FR	CAL 133 (TB 133) Fire Retardant per yard	\$118	/yd.
MB	Moisture Barrier (up to 60" overall width)	\$164	ea.
WDL	Metal/Wood Legs	\$45	ea.
WDL-C	Chrome/Wood Legs	\$79	ea.
PC	Polished Chrome Legs	\$45	ea.
2F0	Two Fabric Option	\$131	

	GDT	Ratchet Ganging Device for Soft Seating	\$112	per pair
	TABFB-(_)	Fixed Blade Tablet (outside or inside, specify (L/R), shape A, B or C)	\$593	ea. tablet
	LAM5	Non-standard laminate (5 tablets or less)	\$554	ea. tablet
	SST	Solid Surface Tablet Arm - add to tablet option	\$271	ea. tablet
1	SS5	Non-standard Solid Surface (5 tablets or less)	Call F	or Quote
-				



MODULAR BACKLESS UNIT - QUATTRO

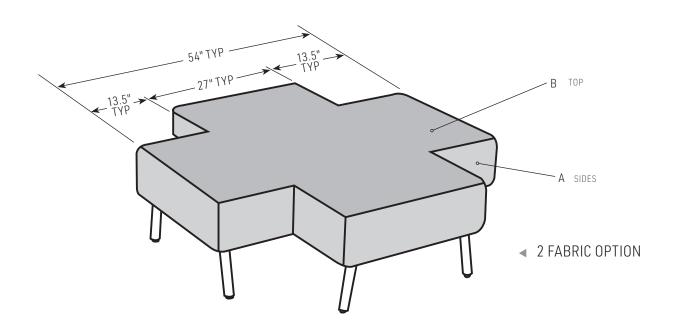
DIMENSIONS	Quattro
Seat Height:	17"
Overall Depth:	54"
Overall Width:	54"
Overall Height:	17"
Seat Depth:	27"
Qty./Wt.:	1 ea./90 lbs.



MODEL / DESCRIPTION / LIST PRICING



12	25	Quattro (8 L	₋egs)					C	OM Yardage: ¹	Total: 6 Yds. /	Top: 3 Yds. /	Sides: 3 Yds.
	COM	GR1	GR2	GR3	GR4	GR5	GR6	GR7	GR8	GR9	GR10	LEA
	\$5879	\$6071	\$6264	\$6455	\$6648	\$6840	\$7033	\$7226	\$7417	\$7611	\$7802	\$7987



OPTIONS

Add upcharge to list price and code to model number

FR	CAL 133 (TB 133) Fire Retardant per yard	\$118	/yd.
MB	Moisture Barrier (up to 60" overall width)	\$164	ea.
WDL	Metal/Wood Legs	\$45	ea.
WDL-C	Chrome/Wood Legs	\$79	ea.
PC	Polished Chrome Legs	\$45	ea.
2F0	Two Fabric Option	\$131	

GD1	Ratchet Ganging Device for Soft Seating	\$112	per pair
TABFB-(_)	Fixed Blade Tablet (outside or inside, specify (L/R), shape A, B or C)	\$593	ea. tablet
LAM5	Non-standard laminate (5 tablets or less)	\$554	ea. tablet
SST	Solid Surface Tablet Arm - add to tablet option	\$271	ea. tablet
SS5	Non-standard Solid Surface (5 tablets or less)	Call F	or Quote

Note: Due to it's size, Moisture Barrier is priced at MB60 pricing.



OPTIONS

- CODE: FR CAL 133 (TB 133) Fire Retardant
- CODE: MB Moisture Barrier (up to 60" overall width)
- CODE: MB60 Moisture Barrier (over 60" overall width)
- CODE: PC Polished Chrome Legs
- CODE: WDL Metal/Wood Legs. (Specify powder coat and wood color)
- CODE: WDL-C Chrome/Wood Legs. (Specify wood color)
- CODE: 2FO Two Fabric Option
- CODE: 3FO Three Fabric Option
- CODE: PAC-L Poly Arm Caps

- CODE: WAC-L Wood Arm Caps
- CODE: BWAC Wood Arm Caps for Box Arm
- CODE: TAB-(_) Swivel Tablet (shape A, B or C, left or right arm)
- CODE: TABR1-() Removable Tablet (shape A, B or C, left or right arm)
- CODE: TABR2-() Removable Tablet (shape A, B or C, hardware both arms)
- CODE: LAM5 Non-standard laminate for 5 or less tablets see options for upcharge
- CODE: SST Solid Surface Tablet Arm
- CODE: SS5 Non-standard Solid Surface top for 5 or less tablets

Note: Factory installed power/data available, see accessories online under the 'Products' tab.





TABLET SHAPES

Three Tablet Shapes::

Choose from the three shapes shown and specify; A, B or C and left or right (outside tablet) when ordering Example: TABF-(A) Left - this would be a fixed shape A tablet on the left side (when seated).

Laminate Top: Tops are 3/4"

Tablet orders of 5 or less have 4 standard laminate colors:

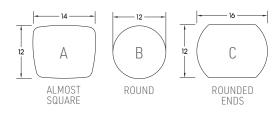
- Wilsonart Black 1595-60
- Wilsonart Montana Walnut 7110K-78 • Formica Brite White 459-58
- Nevamar Silver Alu Metalx MXT003

Edge: 6F Multi-Ply

Solid Surface Top:

Tablet orders of 5 or less have 4 standard Corian colors:

• Bone • Canyon • Glacier White • Silver Grey





DIMENSIONS	22" Straight	30" Straight	44" Straight
Seat Depth:	21"	21"	21"
Seat Width:	22"	30"	44"
Seat Height:	17"	17"	17"
Overall Depth:	27"	27"	27"
Overall Width:	27"	35"	49"
Overall Height:	30"	30"	30"
Qty./Wt.:	1 ea./75 lbs.	1 ea./90 lbs.	1 ea./110 lbs.



MODEL / DESCRIPTION / LIST PRICING



1200L	Single Seat	Lounge				COM Yarda	ge: Total: 5.5	Yds. / Back:	1.5 Yds. / Sea	at: 1.5 Yds. / /	Arms 2.5 Yds.
COM	GR1	GR2	GR3	GR4	GR5	GR6	GR7	GR8	GR9	GR10	LEA
\$3298	\$3492	\$3684	\$3876	\$4066	\$4260	\$4452	\$4645	\$4838	\$5029	\$5224	\$5408



1202L	Bariatric Lo	unge			(COM Yardage:	Total: 6.5 Yds	. / Back: 1.7	5 Yds. / Seat:	2.25 Yds. / A	rms 2.5 Yds.
COM	GR1	GR2	GR3	GR4	GR5	GR6	GR7	GR8	GR9	GR10	LEA
\$4279	\$4523	\$4712	\$4904	\$5096	\$5289	\$5481	\$5675	\$5864	\$6060	\$6253	\$6435



1204L	Two Seat Lo	unge				COM Yarda	ge: Total: 7.5	Yds. / Back:	2.5 Yds. / Sea	nt: 2.5 Yds. / A	Arms 2.5 Yds.
COM	GR1	GR2	GR3	GR4	GR5	GR6	GR7	GR8	GR9	GR10	LEA
\$4790	\$5029	\$5224	\$5414	\$5607	\$5799	\$5991	\$6183	\$6377	\$6568	\$6763	\$6946

OPTIONS

FR	CA133 Fire Retardant per yard	\$118	/yd.	3F0	Three Fabric Option	\$199	
MB	Moisture Barrier (up to 60" overall width)	\$164	ea.	TAB-(_)	Swivel Tablet (specify A, B or C, left or right arm)	\$653	ea. tablet
PAC	Poly Arm Cap - Standard Black/Charcoal (Slim Arm)	\$89	ea.	TABR1-(_)	Removable Tablet (specify A, B or C, left or right arm)	\$756	ea. tablet
WAC	Wood Arm Cap (Slim Arm)	\$116	ea.	TABR2-(_)	Removable Tablet (specify A, B or C both arm openings)	\$893	ea. tablet
WDL	Metal/Wood Legs	\$45	ea.	LAM5	Non-standard laminate (5 tablets or less)	\$554	ea. tablet
WDL-C	Chrome/Wood Legs	\$79	ea.	SST	Solid Surface Tablet Arm - add to tablet option	\$271	ea. tablet
PC	Polished Chrome Legs	\$45	ea.	SS5	Non-standard Solid Surface (5 tablets or less)	Call	For Quote
2F0	Two Fabric Option	\$131					



LOUNGE - HIDEOUT

DIMENSIONS	Single Hideout	Two Seat Hideout
Seat Depth:	20"	20"
Seat Width:	30"	44"
Seat Height:	17"	17"
Overall Depth:	28"	28"
Overall Width:	32"	46"
Overall Height:	48"	48"
Qty./Wt.:	1 ea./150 lbs.	1 ea./175 lbs.



TWO SEAT HIDEOUT WITH 22" BOLSTERS WOOD LEGS AND DIXON LAPTOP TABLE



HIDEOUT PROFILE VIEW

COM Yardage: Seat: 3.75 Yds. / Back: 1.5 Yds.

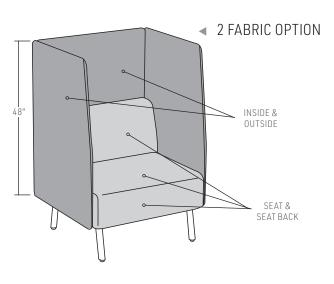
MODEL / DESCRIPTION / LIST PRICING

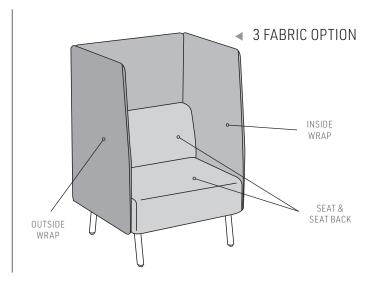
1222	Single Hide	out (4 Legs))						3		Inside 4 Yds.
COM	GR1	GR2	GR3	GR4	GR5	GR6	GR7	GR8	GR9	GR10	LEA
\$5705	\$5854	\$6014	\$6188	\$6346	\$6521	\$6697	\$6872	\$7049	\$7225	\$7436	\$7638



Two Seat Hideout (4 Legs) 1224

Panels Total: 9 Yds. / Outside 4.5 Yds. / Inside 4.5 Yds. COM GR1 GR2 GR3 GR4 GR5 GR6 GR7 GR8 GR9 GR10 LEA \$7062 \$7276 \$7485 \$7696 \$7905 \$8329 \$8749 \$8959 \$9370 \$8116 \$8539 \$9171





NOTE: 1.5" THICK FINISHED PANEL SHIPPED COMPLETELY ASSEMBLED

OPTIONS

FR	CAL 133 (TB 133) Fire Retardant per yard	\$118	/yd.	PC	Polished Chrome Legs	\$45	ea.
MB	Moisture Barrier (up to 60" overall width)	\$164	ea.	2F0	Two Fabric Option	\$131	
WDL	Metal/Wood Legs	\$45	ea.	3F0	Three Fabric Option	\$199	
WDL-C	Chrome/Wood Legs	\$79	ea.	GD1	Ratchet Ganging Device for Soft Seating	\$112	per pair



LOUNGE - HIDEOUT W/ BOX ARM

DIMENSIONS	Single Hideout	Two Seat Hideout
Seat Depth:	20"	20"
Seat Width:	30"	44"
Seat Height:	17"	17"
Arm Height:	24.5"	24.5"
Overall Depth:	28"	28"
Overall Width:	40"	54"
Overall Height:	48"	48"
Qty./Wt.:	1 ea./180 lbs.	1 ea./195 lbs.

Laminate Top Note:

- Tops are 3/4" laminate
- Std with edge 6F multi-exposed core



LAGUNA TWO SEAT HIDEOUT WITH BOX ARM AND OPTIONAL BOX ARM TABLE AND POWER

COM Yardage: Seat: 2.25 Yds. / Back: 1.5 Yds. / Box Arms: 2 Yds. Panels Total: 9 Yds. / Outside 4.5 Yds. / Inside 4.5 Yds.

COM Yardage: Seat: 2.75 Yds. / Back: 2 Yds./ Box Arms: 2 Yds.

MODEL / DESCRIPTION / LIST PRICING



1222A-(L/R)	Single Hideout w/Box Arm ((4 Leas))
-------------	----------------------------	----------	---

	•			Ü							
COM	GR1	GR2	GR3	GR4	GR5	GR6	GR7	GR8	GR9	GR10	LEA
\$6816	\$6946	\$7084	\$7237	\$7374	\$7528	\$7681	\$7834	\$7989	\$8143	\$8328	\$8503



1224A-(L/R) Two Seat Hideout w/Box Arm (4 Legs)

1224A-(L/R)	1224A-(L/R) Two Seat Hideout w/Box Arm (4 Legs) Panels Total: 10 Yds. / Outside 5 Yds. / Inside 5										
COM	GR1	GR2	GR3	GR4	GR5	GR6	GR7	GR8	GR9	GR10	LEA
\$7398	\$7528	\$7667	\$7821	\$7958	\$8110	\$8265	\$8420	\$8571	\$8725	\$8909	\$9084

Hideout Box Arm Note:

When sitting, specify right or left arm.

BOX ARM TABLE & ARTICULATING TABLET NOTES

Box Arm Table and Articulating Tablet orders of 5 or less:

Laminate Top: Tops are 3/4"

4 standard laminate colors:

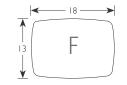
- Wilsonart Black 1595-60
- •Formica Brite White 459-58
- Wilsonart Montana Walnut 7110K-78
- Nevamar Silver Alu Metalx MXT003

Edge: 6F Multi-Ply

Solid Surface Top: Box Arm Table only - 4 standard Corian colors (solid surface):

• Bone • Canyon • Glacier White • Silver Grey

Articulating tablet available in Shape Fonly (Solid surface not available)



ALMOST RECTANGLE



HIDEOUT BOX ARM SHOWN WITH TABLE AND ARTICULATING TABLET OPTIONS

OPTIONS

FR	CAL 133 (TB 133) Fire Retardant per yard	\$118	/yd.
MB	Moisture Barrier (up to 60" overall width)	\$164	ea.
WDL	Metal/Wood Legs	\$45	ea.
WDL-C	Chrome/Wood Legs	\$79	ea.
PC	Polished Chrome Legs	\$45	ea.
2F0	Two Fabric Option	\$131	
3F0	Three Fabric Option	\$199	
GD1	Ratchet Ganging Device for Soft Seating	\$112	per pair

BWAC	Wood Arm Cap (Box Arm)	\$307	ea.	
LAM5	Non-standard laminate (5 tablets or less)	\$554	ea. tablet	
SST	Solid Surface Table - add to table option	\$271	ea. tablet	
SS5	Non-standard Solid Surface (5 tables or less)	Call For Quote		
HBA-L	Box Arm + Table	\$467		
HBA-T	Box Arm + Articulating Tablet	\$841		
HBA-LT	Box Arm + Table + Articulating Tablet	\$1346		



LAGUNA COLLECTION BOLSTER & PILLOWS

DIMENSIONS	22" Bolster	30" Bolster	44" Bolster	12"x20" Pillow	16"x16" Pillow
Overall Depth:	6"	6"	6"	4"	4"
Overall Width:	22"	30"	44"	20"	16"
Overall Height:	6"	6"	6"	12"	16"
Qty./Wt.:	1 ea./25 lbs.	1 ea./25 lbs.	1 ea./25 lbs.	1 ea./25 lbs.	1 ea./25 lbs.



LAGUNA TWO SEAT HIDEOUT WITH 44" BOLSTER

MODEL / DESCRIPTION / LIST PRICING

1219-22 22" Round Bolster COMYardage: Total: .75 Y	MU	INFL / NF	SCRIPTION	N / LIST P	RICING								
\$462 \$497 \$515 \$536 \$560 \$582 \$605 \$632 \$653 \$676 \$709 \$835\$ 1219-30 30" Round Bolster		1219-22	22" Round	Bolster							CO	OM Yardage: 1	Total: .75 Yds.
\$462 \$497 \$515 \$536 \$560 \$582 \$605 \$632 \$653 \$676 \$709 \$835\$ 1219-30 30" Round Bolster		COM	GR1	GR2	GR3	GR4	GR5	GR6	GR7	GR8	GR9	GR10	LEA
COM GRI GR2 GR3 GR4 GR5 GR6 GR7 GR8 GR9 GR10 LEA \$578 \$617 \$646 \$670 \$699 \$726 \$754 \$784 \$814 \$849 \$883 \$1042 1219-44 44" Round Bolster													
\$578 \$617 \$646 \$670 \$699 \$726 \$754 \$784 \$814 \$849 \$883 \$1042 1219-44 44" Round Bolster COM Yardage: Total: 1.5 Young to the follow to the fo		1219-30	30" Round E	Bolster							(COM Yardage	: Total: 1 Yds.
\$578 \$617 \$646 \$670 \$699 \$726 \$754 \$784 \$814 \$849 \$883 \$1042 1219-44 44" Round Bolster COM Yardage: Total: 1.5 Young to the follow to the fo	0	COM	GR1	GR2	GR3	GR4	GR5	GR6	GR7	GR8		-	
COM GR1 GR2 GR3 GR4 GR5 GR6 GR7 GR8 GR9 GR10 LEA \$739 \$792 \$819 \$854 \$888 \$922 \$961 \$999 \$1040 \$1080 \$1123 \$1328 1220 12" x 20" Rectangle Pillow COM Yardage: Total: .75 Your Grant Gran													
\$739 \$792 \$819 \$854 \$888 \$922 \$961 \$999 \$1040 \$1080 \$1123 \$1328 1220 12" x 20" Rectangle Pillow COM Yardage: Total: .75 Your Street S		1219-44	44" Round E	Bolster							CO	M Yardage: T	otal: 1.5 Yds.
1220 12" x 20" Rectangle Pillow COM GR1 GR2 GR3 GR4 GR5 GR6 GR7 GR8 GR9 GR10 LEA \$572 \$612 \$638 \$664 \$690 \$718 \$746 \$775 \$806 \$838 \$872 \$1034 1221 16" x 16" Square Pillow COM Yardage: Total: .75 You GR1 GR2 GR3 GR4 GR5 GR6 GR7 GR8 GR9 GR10 LEA	0	COM	GR1	GR2	GR3	GR4	GR5	GR6	GR7	GR8	GR9	GR10	LEA
COM GR1 GR2 GR3 GR4 GR5 GR6 GR7 GR8 GR9 GR10 LEA \$572 \$612 \$638 \$664 \$690 \$718 \$746 \$775 \$806 \$838 \$872 \$1034 1221 16" x 16" Square Pillow COM Yardage: Total: .75 You come GR1 GR2 GR3 GR4 GR5 GR6 GR7 GR8 GR9 GR10 LEA		\$739	\$792	\$819	\$854	\$888	\$922	\$961	\$999	\$1040	\$1080	\$1123	\$1328
\$572 \$612 \$638 \$664 \$690 \$718 \$746 \$775 \$806 \$838 \$872 \$1034 1221 16" x 16" Square Pillow COM Yardage: Total: .75 Your Company Compa		1220	12" x 20" Re	ctangle Pill	0W						CO	M Yardage: T	otal: .75 Yds.
Tage: Total: .75 Your Com Gri Gright		COM	GR1	GR2	GR3	GR4	GR5	GR6	GR7	GR8	GR9	GR10	LEA
COM GR1 GR2 GR3 GR4 GR5 GR6 GR7 GR8 GR9 GR10 LEA		\$572	\$612	\$638	\$664	\$690	\$718	\$746	\$775	\$806	\$838	\$872	\$1034
		1221	16" x 16" Sc	uare Pillow							CO	M Yardage: T	otal: .75 Yds.
		COM	GR1	GR2	GR3	GR4	GR5	GR6	GR7	GR8	GR9	GR10	LEA
				\$674			\$761			\$855			

		Add upcharge to list price a	and code to	model number		
FR	CAL 133 (TB 133) Fire Retardant per yard	\$118 /yd.	MB	Moisture Barrier (up to 60" overall width)	\$164	ea.

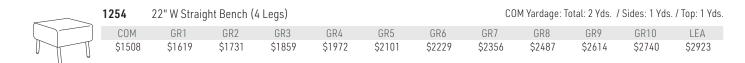


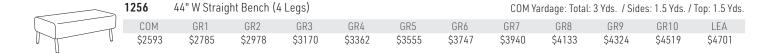
BENCHES STRAIGHT

DIMENSIONS	22" Straight	44" Straight	66" Straight
Overall Depth:	20"	20"	20"
Overall Width:	22"	44"	66"
Overall Height:	17"	17"	17"
Qty./Wt.:	1 ea./58 lbs.	1 ea./68 lbs.	1 ea./85 lbs.



MODEL / DESCRIPTION / LIST PRICING





1258	66" W Straig	ght Bench (6 Legs)				CO	M Yardage: T	otal: 4 Yds. /	Sides: 2 Yds.	. / Top: 2 Yds.
COM	GR1	GR2	GR3	GR4	GR5	GR6	GR7	GR8	GR9	GR10	LEA
\$3027	\$3218	\$3411	\$3603	\$3796	\$3990	\$4181	\$4374	\$4566	\$4757	\$4949	\$5135

66" W Straight Bench with Center LAMINATE Table (6 Legs) 1258T COM Yardage: Total: 4 Yds. / Sides: 2 Yds. / Top: 2 Yds. COM GR1 GR2 GR3 GR4 GR9 LEA GR5 GR6 GR7 GR8 GR10 \$3235 \$3427 \$3619 \$3813 \$4005 \$4198 \$4387 \$4580 \$4772 \$4966 \$5158 \$5342 66" W Straight Bench with Center VENEER Table (6 Legs) 1258V COM GR1 GR2 GR3 GR4 GR5 GR6 GR7 GR8 GR9 GR10 LEA \$3399 \$3592 \$3783 \$3974 \$4170 \$4360 \$4553 \$4745 \$4937 \$5129 \$5323 \$5507

OPTIONS

FR	CAL 133 (TB 133) Fire Retardant per yard	\$118	/yd.
MB	Moisture Barrier (up to 60" overall width)	\$164	ea.
MB60	Moisture Barrier - (over 60" overall width)	\$262	ea.
PC	Polished Chrome Legs	\$45	ea.

WDL	Metal/Wood Legs	\$45	ea.
WDL-C	Chrome/Wood Legs	\$79	ea.
2F0	Two Fabric Option	\$131	



LAGUNA COLLECTION OTTOMAN ROUND WITH LEGS

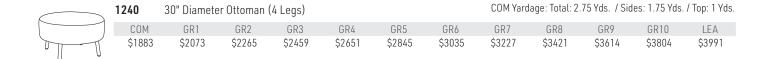
DIMENSIONS	24" Dia Ottoman	30" Dia Ottoman	36" Dia Ottoman	42" Dia Ottoman
Overall Depth:	24"	30"	36"	42"
Overall Width:	24"	30"	36"	42"
Overall Height:	16"	16"	16"	16"
Qty./Wt.:	1 ea./20 lbs.	1 ea./29 lbs.	1 ea./42 lbs.	1 ea./59 lbs.



ROUND OTTOMAN 24" DIAMETER

MODEL / DESCRIPTION / LIST PRICING

1238	3	24" Diameter Ottoman (4 Legs)							age: Total: 2.	25 Yds. / Sid	es: 1.5 Yds. /	Top: .75 Yds.
С	MO	GR1	GR2	GR3	GR4	GR5	GR6	GR7	GR8	GR9	GR10	LEA
\$1	587	\$1780	\$1972	\$2166	\$2356	\$2549	\$2740	\$2936	\$3126	\$3318	\$3511	\$3695



1242	36" Diamete	er Ottoman ((4 Legs)				COM Yard	lage: Total: 3.	25 Yds. / Sid	es: 2 Yds. / T	op: 1.25 Yds.
COM	GR1	GR2	GR3	GR4	GR5	GR6	GR7	GR8	GR9	GR10	LEA
\$2059	\$2249	\$2442	\$2636	\$2827	\$3021	\$3213	\$3404	\$3597	\$3790	\$3981	\$4168

1244	42" Diamete	r Ottoman ((5 Legs)				COM Yardaç	je: Total: 3.75	Yds. / Sides	s: 2.25 Yds. /	Гор: 1.5 Yds.
COM	GR1	GR2	GR3	GR4	GR5	GR6	GR7	GR8	GR9	GR10	LEA
\$2507	\$2700	\$2892	\$3085	\$3274	\$3470	\$3663	\$3852	\$4046	\$4239	\$4432	\$4616

OPTIONS

FR	CAL 133 (TB 133) Fire Retardant per yard	\$118	/yd.
MB	Moisture Barrier (up to 60" overall width)	\$164	ea.
PC	Polished Chrome Legs	\$45	ea.

WDL	Metal/Wood Legs	\$45	ea.
WDL-C	Chrome/Wood Legs	\$79	ea.
2F0	Two Fabric Option	\$131	



LAGUNA COLLECTION OTTOMAN ROUND NO LEGS

DIMENSIONS	18" Dia Ottoman	24" Dia Ottoman	30" Dia Ottoman	36" Dia Ottoman	42" Dia Ottoman
Overall Depth:	18"	24"	30"	36"	42"
Overall Width:	18"	24"	30"	36"	42"
Overall Height:	16"	16"	16"	16"	16"
Qty./Wt.:	1 ea./14 lbs.	1 ea./22 lbs.	1 ea./35 lbs.	1 ea./51 lbs.	1 ea./69 lbs.





ROUND OTTOMAN WITH OPTIONAL CASTERS

MODEL / DESCRIPTION / LIST PRICING

1237NL	18" Diamete	er Ottoman I	No Legs (4	- 2" Casters	Needed)		COM Yard	dage: Total: 2	.25 Yds. / Top	o: .75 Yds. / S	ides: 1.5 Yds
COM \$1288	GR1 \$1481	GR2 \$1675	GR3 \$1865	GR4 \$2059	GR5 \$2249	GR6 \$2442	GR7 \$2636	GR8 \$2827	GR9 \$3021	GR10 \$3213	LEA \$3398
1238NL	24" Diamete		No Legs (4 i		ded)		COM Yard	age: Total: 2.	25 Yds. / Top	o: .75 Yds. / S	ides: 1.5 Yds
COM \$1465	GR1 \$1658	GR2 \$1851	GR3 \$2042	GR4 \$2236	GR5 \$2428	GR6 \$2618	GR7 \$2812	GR8 \$3004	GR9 \$3197	GR10 \$3389	LEA \$3574
12/0NI	20" Diamete	or Ottomon N	No Logo (/		404)		COM Vord	aga: Tatal: 2	75 Vdo. / Tor	o: 1 Yds. / Sid	oo: 1 75 Vdo
1240NL	30" Diamete		•			00/		_			
COM \$1737	GR1 \$1931	GR2 \$2121	GR3 \$2315	GR4 \$2507	GR5 \$2700	GR6 \$2892	GR7 \$3085	GR8 \$3274	GR9 \$3470	GR10 \$3663	LEA \$3846
1242NL	36" Diamete	er Ottoman N	No Legs (4 o	casters need	ded)		COM Yard	age: Total: 4.	25 Yds. / Top	o: 1.25 Yds. /	Sides: 3 Yds.
COM \$1901	GR1 \$2091	GR2 \$2285	GR3 \$2476	GR4 \$2670	GR5 \$2863	GR6 \$3053	GR7 \$3246	GR8 \$3439	GR9 \$3631	GR10 \$3824	LEA \$4007
10//	(3) D'	.011	d. L /5		1 1\		001111	adese T. J.	/ F.V.4. / T	1577	0:4 2.77
1244NL	42" Diamete		•			05.				op: 1.5 Yds. /	
COM \$2315	GR1 \$2507	GR2 \$2700	GR3 \$2892	GR4 \$3085	GR5 \$3274	GR6 \$3470	GR7 \$3663	GR8 \$3852	GR9 \$4046	GR10 \$4239	LEA \$4421

OPTIONS

FR	CAL 133 (TB 133) Fire Retardant per yard	\$118	/yd.
MB	Moisture Barrier (up to 60" overall width)	\$164	ea.
2F0	Two Fabric Option	\$131	

CAS2	2" Locking Casters - Black (18" size Only)	\$28	ea.
CAS3	3" Locking Casters - Black (not available on 18" size)	\$34	ea.



LAGUNA COLLECTION OTTOMANS ALMOST SQUARE WITH LEGS

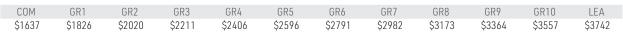
DIMENSIONS	24" Square	30" Square	36" Square	42" Square
Overall Depth:	24"	30"	36"	42"
Overall Width:	24"	30"	36"	42"
Overall Height:	16"	16"	16"	16"
Qty./Wt.:	1 ea./24 lbs.	1 ea./37 lbs.	1 ea./54 lbs.	1 ea./75 lbs.



MODEL / DESCRIPTION / LIST PRICING

246	24" Almost Square Ottoman	(4 L	eqs

COM Yardage: Total: 2 Yds. / Sides: 1 Yds. / Top: 1 Yds.





30" Almost Square Ottoman (4 Legs) 1248

COM Yardage: Total: 2.5 Yds. / Sides: 1.5 Yds. / Top: 1 Yds.

			_					-			
COM	GR1	GR2	GR3	GR4	GR5	GR6	GR7	GR8	GR9	GR10	LEA
\$1902	\$2095	\$2286	\$2478	\$2671	\$2864	\$3057	\$3247	\$3440	\$3636	\$3826	\$4009



36" Almost Square Ottoman (4 Legs)

COM Yardage: Total: 3 Yds. / Sides: 1.75 Yds. / Top: 1.25 Yds.

			, ,	- /			00111010	ago: rotati o	1401 / 014001	1170 10017 1	op:zo . ao.
COM	GR1	GR2	GR3	GR4	GR5	GR6	GR7	GR8	GR9	GR10	LEA
\$2081	\$2273	\$2466	\$2656	\$2849	\$3041	\$3235	\$3427	\$3619	\$3813	\$4005	\$4186



42" Almost Square Ottoman (4 Legs) 1252

COM Yardage: Total: 3.25 Yds. / Sides: 1.75 Yds. / Top: 1.5 Yds.

COM	GR1	GR2	GR3	GR4	GR5	GR6	GR7	GR8	GR9	GR10	LEA
\$2551	\$2744	\$2938	\$3129	\$3320	\$3513	\$3706	\$3900	\$4092	\$4282	\$4476	\$4661

OPTIONS

FR	CAL 133 (TB 133) Fire Retardant per yard	\$118	/yd.
MB	Moisture Barrier (up to 60" overall width)	\$164	ea.
PC	Polished Chrome Legs	\$45	ea.

	WDL	Metal/Wood Legs	\$45	ea.
	WDL-C	Chrome/Wood Legs	\$79	ea.
Ì	2F0	Two Fabric Option	\$131	



LAGUNA COLLECTION OTTOMANS ALMOST SQUARE NO LEG

DIMENSIONS	18" Square	24" Square	30" Square	36" Square	42" Square	48" Square
Overall Depth:	18"	24"	30"	36"	42"	48"
Overall Width:	18"	24"	30"	36"	42"	48"
Overall Height:	16"	16"	16"	16"	16"	16"
Qty./Wt.:	1 ea./17 lbs.	1 ea./29 lbs.	1 ea./45 lbs.	1 ea./65 lbs.	1 ea./88 lbs.	1 ea./113 lbs.

Note: glides are installed



24" OTTOMAN WITH OPTIONAL TABLET ARMS & CASTERS

MODEL / DESCRIPTION / LIST PRICING

1245NL	18" Almost	Square Otto	man No Le	as (4 - 2" Ca	ısters Needi	ed)	COM Yard	age: Total: 2.	25 Yds. / Tor	o: .75 Yds. / S	ides: 1.5 Yds.
COM	GR1	GR2	GR3	GR4	GR5	GR6	GR7	GR8	GR9	GR10	LEA
\$1328	\$1520	\$1712	\$1906	\$2098	\$2291	\$2480	\$2674	\$2866	\$3059	\$3252	\$3437
1246NL	24" Almost	Square Otto	man No Le	gs (4 caster	s needed)		COM Yard	age: Total: 2.	5 Yds. / Top:	.75 Yds. / Sid	des: 1.75 Yds.
COM	GR1	GR2	GR3	GR4	GR5	GR6	GR7	GR8	GR9	GR10	LEA
\$1509	\$1702	\$1892	\$2085	\$2279	\$2471	\$2663	\$2856	\$3049	\$3241	\$3434	\$3616
1248NL	30" Almost	Square Otto	man No Leç	gs (4 casters	s needed)		СОМ Ү	ardage: Total	: 3.5 Yds. / T	op:1 Yds. / Si	des: 2.5 Yds.
COM	GR1	GR2	GR3	GR4	GR5	GR6	GR7	GR8	GR9	GR10	LEA
\$1756	\$1945	\$2140	\$2332	\$2524	\$2717	\$2910	\$3099	\$3294	\$3486	\$3679	\$3863
1250NL	36" Almost	Square Otto	man No Leç	gs (4 casters	s needed)		COM Yard	age: Total: 4	Yds. / Top: 1	.25 Yds. / Sid	es: 2.75 Yds.
COM	GR1	GR2	GR3	GR4	GR5	GR6	GR7	GR8	GR9	GR10	LEA
\$1920	\$2114	\$2304	\$2497	\$2689	\$2882	\$3076	\$3267	\$3461	\$3651	\$3845	\$4028
	42" Almost		`					ardage: Total:			
COM	GR1	GR2	GR3	GR4	GR5	GR6	GR7	GR8	GR9	GR10	LEA
\$2355	\$2548	\$2739	\$2935	\$3124	\$3317	\$3510	\$3703	\$3894	\$4085	\$4277	\$4463
1254NL	48" Almost	Square Otto	man No Leç	gs (4 casters	s needed)		COM Yardaç	ge: Total: 5.2	5 Yds. / Top:	1.75 Yds. / Si	des: 3.5 Yds.
COM	GR1	GR2	GR3	GR4	GR5	GR6	GR7	GR8	GR9	GR10	LEA
\$3172	\$3341	\$3510	\$3676	\$3845	\$4014	\$4181	\$4349	\$4518	\$4684	\$4854	\$5014

OPTIONS

FR	CAL 133 (TB 133) Fire Retardant per yard	\$118	/yd.
MB	Moisture Barrier (up to 60" overall width)	\$164	ea.
2F0	Two Fabric Option	\$128	
CAS2	2" Locking Casters - Black (18" size Only)	\$28	ea.
CAS3	3" Locking Casters - Black (not available on 18" size)	\$34	ea.

TABFB-(_)	Fixed Blade Tablet (outside or inside, specify (L/R), shape A, B or C)	\$593	ea. tablet
LAM5	Non-standard laminate (5 tablets or less)	\$554	ea. tablet
SST	Solid Surface Tablet Arm - add to tablet option	\$271	
SS5	Non-standard Solid Surface (5 tablets or less)	Call I	For Quote



LAGUNA COLLECTION OCCASIONAL TABLE ROUND WITH LEGS

DIMENSIONS	24" Dia	30" Dia	36" Dia	42" Dia
Overall Depth:	24"	30"	36"	42"
Overall Width:	24"	30"	36"	42"
Overall Height:	17"	17"	17"	17"
Qty./Wt.:	1 ea./20 lbs.	1 ea./29 lbs.	1 ea./42 lbs.	1 ea./59 lbs.

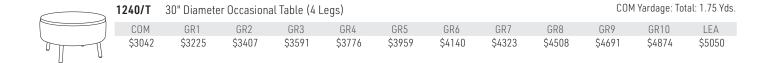
30" DIAMETER OCCASIONAL TABLE

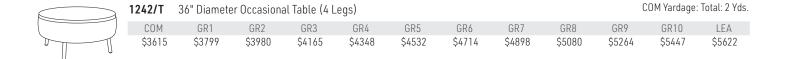
Laminate Top Note:

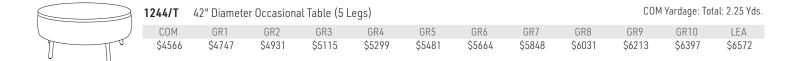
- Tops are 3/4" laminate
- Std with 4B multi-exposed core

MODEL / DESCRIPTION / LIST PRICING

1238/T	24" Diamete	er Occasiona	al Table (4 L	.egs)					COM Yardage: Total: 1.5 Yds.				
COM	GR1	GR2	GR3	GR4	GR5	GR6	GR7	GR8	GR9	GR10	LEA		
\$2551	\$2735	\$2915	\$3099	\$3284	\$3467	\$3651	\$3832	\$4017	\$4200	\$4383	\$4559		







OPTIONS

FR	CAL 133 (TB 133) Fire Retardant per yard	\$118	/yd.	WDL	Metal/Wood Legs	\$45	ea.
PC	Polished Chrome Legs	\$45	ea.	WDL-C	Chrome/Wood Legs	\$79	ea.



LAGUNA COLLECTION OCCASIONAL TABLES ROUND NO LEGS

DIMENSIONS	18" Dia	24" Dia	30" Dia	36" Dia	42" Dia
Overall Depth:	18"	24"	30"	36"	42"
Overall Width:	18"	24"	30"	36"	42"
Overall Height:	17"	17"	17"	17"	17"
Qty./Wt.:	1 ea./14 lbs.	1 ea./22 lbs.	1 ea./35 lbs.	1 ea./51 lbs.	1 ea./69 lbs.

Laminate Top Note:

- Tops are ³/₄" laminate
 Std with 6F multi-exposed core

Note: glides are installed



ROUND OCCASIONAL TABLE WITH NO LEGS

MODEL / DESCRIPTION / LIST PRICING

		18 " Diame			•)M Yardage: 1	
1	COM	GR1	GR2	GR3	GR4	GR5	GR6	GR7	GR8	GR9	GR10	LEA
J	\$2214	\$2398	\$2580	\$2763	\$2948	\$3130	\$3315	\$3496	\$3679	\$3863	\$4046	\$4220
ì	1238NL/T	24 " Diamo	eter Occasi	onal Table	No Legs (4	casters ne	eded)			ı	COM Yardage	: Total: 2 Yo
	COM	GR1	GR2	GR3	GR4	GR5	GR6	GR7	GR8	GR9	GR10	LEA
	\$2435	\$2618	\$2802	\$2984	\$3166	\$3352	\$3535	\$3716	\$3900	\$4083	\$4268	\$4442
	1240NL/T				No Legs (4		eded)			COM	1 Yardage: Tot	tal: 2.25 Yd
	COM \$2902	GR1 \$3088	GR2 \$3271	GR3 \$3453	GR4 \$3638	GR5 \$3820	GR6	GR7 \$4186	GR8 \$4369	GR9	GR10 \$4736	LEA
							\$4005			\$4554		\$4912
)	1242NL/T	36 " Diame	eter Occasi	onal Table	No Legs (4	casters ne	eded)			CO	M Yardage: To	otal: 2.5 Yds
	COM	GR1	GR2	GR3	GR4	GR5	GR6	GR7	GR8	GR9	GR10	LEA
	\$3465	\$3647	\$3831	\$4014	\$4198	\$4379	\$4564	\$4747	\$4930	\$5113	\$5297	\$5471
}	1244NL/T	42 " Diame	eter Occaisi	onal Table	No Legs (5	casters ne	eeded)			C	COM Yardage:	Total: 3 Yd
	COM	GR1	GR2	GR3	GR4	GR5	GR6	GR7	GR8	GR9	GR10	LEA
)	\$4383	\$4566	\$4747	\$4931	\$5115	\$5299	\$5481	\$5664	\$5848	\$6031	\$6213	\$6391

Add	upcharge	to lis	t price	and	code	to	mode	l num	ber
-----	----------	--------	---------	-----	------	----	------	-------	-----

FR CAL 133 (TB 133) Fire Retardant per yard	\$118	/yd.	CAS2	2" Black Casters (18" size Only)	\$28	ea.
			CAS3	3" Black Casters (not available on 18" size)	\$34	ea.



OCCASIONAL TABLES ALMOST SQUARE WITH LEGS

COM Yardage: Total: 1 Yds.

COM Yardage: Total: 1.5 Yds.

COM Yardage: Total: 1.75 Yds.

DIMENSIONS	24" Square	30" Square	36" Square	42" Square
Overall Depth:	24"	30"	36"	42"
Overall Width:	24"	30"	36"	42"
Overall Height:	17"	17"	17"	17"
Qty./Wt.:	1 ea./24 lbs.	1 ea./37 lbs.	1 ea./54 lbs.	1 ea./75 lbs.

Laminate Top Note:

- Tops are 3/4" laminate
- Std with 4B multi-exposed core



MODEL / DESCRIPTION / LIST PRICING



1246/T	24" Almost Sc	juare Occasional	Table	(4 Legs)	
270/1	24 Milliost 00	quare occusionat	Tubto	(T LUGU)	

COM	GR1	GR2	GR3	GR4	GR5	GR6	GR7	GR8	GR9	GR10	LEA
\$2657	\$2842	\$3024	\$3208	\$3390	\$3574	\$3757	\$3941	\$4126	\$4307	\$4490	\$4666



1248/T 30" Almost Square Occasional Table (4 Legs)

				_						_	
COM	GR1	GR2	GR3	GR4	GR5	GR6	GR7	GR8	GR9	GR10	LEA
\$3105	\$3289	\$3473	\$3655	\$3838	\$4021	\$4204	\$4387	\$4571	\$4753	\$4937	\$5113



1250/T 36" Almost Square Occasional Table (4 Legs)

1250/T	36" Almost S	Square Occ	asional Tabl	e (4 Legs)					COM	1 Yardage: To	tal: 1.75 Yds.
COM	GR1	GR2	GR3	GR4	GR5	GR6	GR7	GR8	GR9	GR10	LEA
\$3691	\$3873	\$4058	\$4240	\$4422	\$4608	\$4790	\$4975	\$5157	\$5338	\$5523	\$5698



1252/T 42" Almost Square Occasional Table (4 Legs)

COM	GR1	GR2	GR3	GR4	GR5	GR6	GR7	GR8	GR9	GR10	LEA
\$4684	\$4865	\$5051	\$5233	\$5417	\$5600	\$5783	\$5968	\$6149	\$6332	\$6517	\$6691

OPTIONS

FR	CAL 133 (TB 133) Fire Retardant per yard	\$118	/yd.
PC	Polished Chrome Legs	\$45	ea.

WDL	Metal/Wood Legs	\$45	ea.
WDL-C	Chrome/Wood Legs	\$79	ea.



LAGUNA COLLECTION OCCASIONAL TABLES ALMOST SQUARE NO LEGS

DIMENSIONS	18" Square	24" Square	30" Square	36" Square	42" Square
Overall Depth:	18"	24"	30"	36"	42"
Overall Width:	18"	24"	30"	36"	42"
Overall Height:	17"	17"	17"	17"	17"

Qty./Wt.: 1 ea./17 lbs. 1 ea./29 lbs. 1 ea./45 lbs. 1 ea./65 lbs. 1 ea./88 lbs.

Laminate Top Note:

- Tops are 3/4" laminate
- Std with 6F multi-exposed core

Note: glides are installed

30" SQUARE OCCASIONAL TABLE WITH NO LEGS

MODEL / DESCRIPTION / LIST PRICING



1245NL/T	18 " Almos	st Square O	ccasional	Table - No I	Legs (4 - 2	" Casters N	eeded)		CO	IM Yardage: T	otal: 1.5 Yds.
COM	GR1	GR2	GR3	GR4	GR5	GR6	GR7	GR8	GR9	GR10	LEA
\$2326	\$2509	\$2691	\$2875	\$3060	\$3243	\$3426	\$3608	\$3793	\$3975	\$4158	\$4333



•	1246NL/T	L/T 24" Almost Square Occasional Table - No Legs (4 casters needed)								COM	1 Yardage: To	
	COM	GR1	GR2	GR3	GR4	GR5	GR6	GR7	GR8	GR9	GR10	LEA
	\$2537	\$2720	\$2904	\$3087	\$3270	\$3453	\$3638	\$3821	\$4002	\$4186	\$4369	\$4544



1248NL/1	30" Almos	st Square U	ccasional	lable - No I	Legs (4 cas	sters neede	ed)		COM Yardage: Total: 2.5 Yo				
COM	GR1	GR2	GR3	GR4	GR5	GR6	GR7	GR8	GR9	GR10	LEA		
\$2967	\$3149	\$3335	\$3517	\$3698	\$3882	\$4066	\$4248	\$4433	\$4615	\$4800	\$4974		



1250NL/T	36 " Almos	st Square 0	Occasional Table - No Legs (4 casters needed) COM Yardage: Total: 2.75 Yds. GR3 GR4 GR5 GR6 GR7 GR8 GR9 GR10 LEA \$4087 \$4270 \$4453 \$4638 \$4820 \$5003 \$5187 \$5370 \$5545								
COM	GR1	GR2	GR3	GR4	GR5	GR6	GR7	GR8	GR9	GR10	LEA
\$3536	\$3722	\$3904	\$4087	\$4270	\$4453	\$4638	\$4820	\$5003	\$5187	\$5370	\$5545



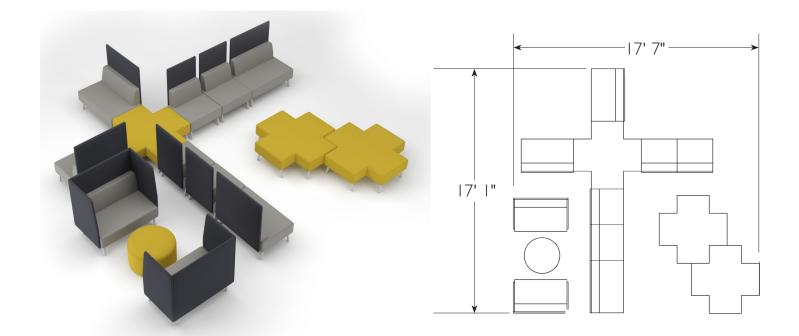
1252NL/	/T 42 " Almos	st Square O	ccasional 1	able - No I	Legs (4 cas	sters neede	ed)		C	OM Yardage:	Total: 3 Yds.
COM	GR1	GR2	GR3	GR4	GR5	GR6	GR7	GR8	GR9	GR10	LEA
\$4498	\$4680	\$4862	\$5048	\$5230	\$5412	\$5595	\$5778	\$5961	\$6146	\$6328	\$6504

OPTIONS

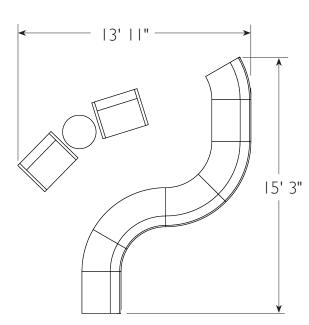
FR	CAL 133 (TB 133) Fire Retardant per yard	\$118	/yd.	CAS2	2" Black Casters (18" size Only)	\$28	ea.
				CAS3	3" Black Casters (not available on 18" size)	\$34	ea.













LAGUNA COLLECTION SAMPLE CONFIGURATION

